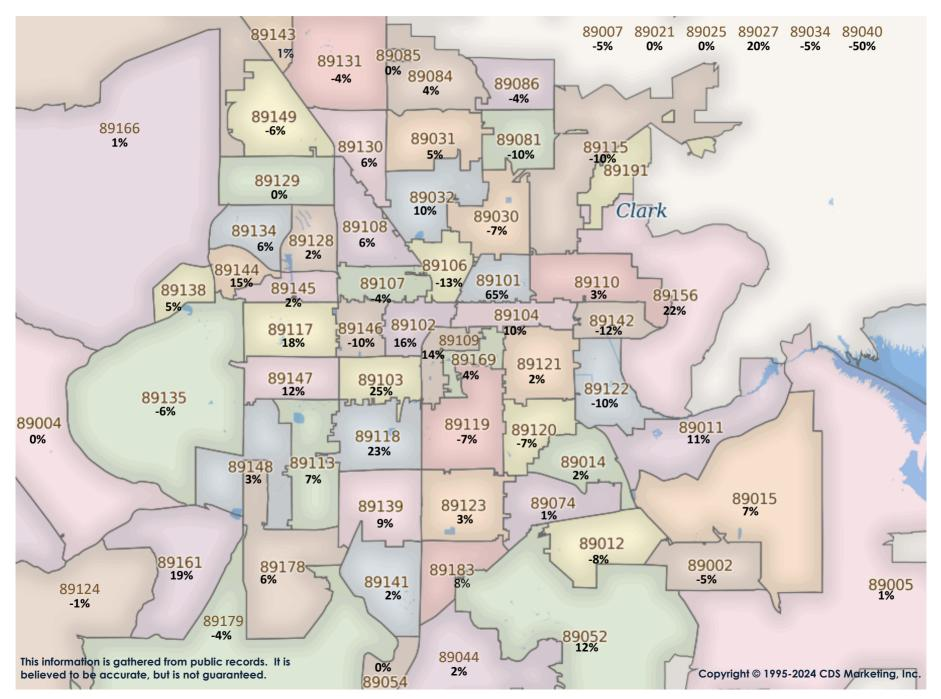


SFR Activity 2024 VS 2023



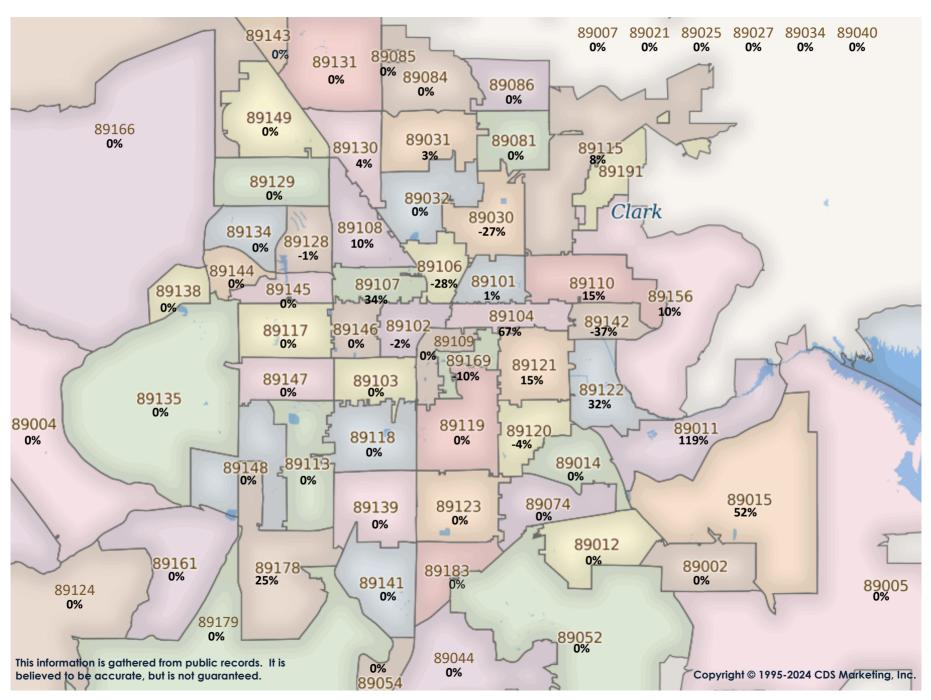


SFR Activity 2024 VS 2023

<u>Zip</u> Code	<u>Full</u> Sales	Avg Price	<u>Avg</u> <u>Sqft</u>	<u>Avg</u> \$Sqft	YOY Diff	<u>TD</u> Sales	<u>TD</u> Avg Price	<u>REO</u> <u>Sales</u>	REO Avg Price	<u>Zip</u> Code	<u>Full</u> Sales	Avg Price	Avg Sqft	<u>Avg</u> \$Sqft	YOY Diff	<u>TD</u> Sales	<u>TD</u> Avg Price	<u>REO</u> Sales	<u>REO</u> Avg Price
89002	26	\$439,123	2,009	\$225.58	-5%	1	\$383,429	1	\$405,000	89110	29	\$349,830	1,585	\$223.46	3%	N/A	N/A	N/A	N/A
89004	N/A	N/A	N/A	N/A	0%	N/A	N/A	N/A	N/A	89113	30	\$694,294	2,691	\$252.50	7%	N/A	N/A	N/A	N/A
89005	11	\$659,171	2,154	\$296.09	1%	N/A	N/A	N/A	N/A	89115	17	\$309,129	1,555	\$198.70	-10%	1	\$310,288	N/A	N/A
89007	1	\$469,000	1,616	\$290.22	27%	N/A	N/A	N/A	N/A	89117	42	\$741,473	2,615	\$271.01	18%	N/A	N/A	N/A	N/A
89011	61	\$683,632	2,208	\$286.93	11%	2	\$272,550	N/A	N/A	89118	13	\$787,414	2,432	\$274.29	23%	N/A	N/A	N/A	N/A
89012	24	\$1,128,165	2,907	\$317.58	-8%	N/A	N/A	1	\$575,000	89119	7	\$368,693	2,055	\$183.68	-7%	1	\$260,500	N/A	N/A
89014	21	\$521,192	2,178	\$248.03	2%	1	\$370,136	N/A	N/A	89120	18	\$425,483	2,151	\$206.88	-7%	2	\$300,000	N/A	N/A
89015	44	\$467,327	2,003	\$247.78	7%	1	\$199,000	2	\$445,000	89121	34	\$366,338	1,726	\$217.25	2%	1	\$50,024	N/A	N/A
89018	1	\$385,000	2,022	\$190.41	14%	N/A	N/A	N/A	N/A	89122	26	\$339,603	1,612	\$211.32	-10%	N/A	N/A	2	\$387,500
89019	N/A	N/A	N/A	N/A	0%	N/A	N/A	N/A	N/A	89123	33	\$425,798	1,856	\$242.97	3%	1	\$407,100	2	\$422,500
89021	2	\$119,750	1,802	\$67.29	0%	N/A	N/A	N/A	N/A	89124	1	\$162,000	532	\$304.51	-1%	N/A	N/A	N/A	N/A
89025	N/A	N/A	N/A	N/A	0%	N/A	N/A	N/A	N/A	89128	33	\$569,000	2,227	\$246.78	2%	N/A	N/A	N/A	N/A
89027	8	\$698,125	2,156	\$304.29	20%	N/A	N/A	N/A	N/A	89129	38	\$539,403	2,179	\$244.75	0%	1	\$486,000	N/A	N/A
89029	3	\$296,667	1,542	\$191.81	-22%	N/A	N/A	N/A	N/A	89130	32	\$458,496	2,053	\$236.48	6%	N/A	N/A	N/A	N/A
89030	28	\$270,149	1,244	\$223.28	-7%	2	\$196,639	N/A	N/A	89131	45	\$564,673	2,562	\$223.08	-4%	1	\$1,210,000	1	\$400,000
89031	67	\$415,201	1,845	\$230.87	5%	N/A	N/A	1	\$315,100	89134	32	\$670,077	2,209	\$297.26	6%	N/A	N/A	1	\$450,000
89032	23	\$381,743	1,640	\$242.50	10%	1	\$271,000	3	\$400,000	89135	44	\$1,193,522	2,809	\$364.96	-6%	N/A	N/A	N/A	N/A
89034	12	\$439,673	1,594	\$273.41	-5%	N/A	N/A	N/A	N/A	89138	39	\$1,007,830	2,568	\$379.54	5%	N/A	N/A	N/A	N/A
89039	N/A	N/A	N/A	N/A	0%	N/A	N/A	N/A	N/A	89139	40	\$505,677	2,129	\$240.71	9%	1	\$357,241	1	\$685,000
89040	2	\$105,000	1,018	\$107.55	-50%	N/A	N/A	N/A	N/A	89141	51	\$736,396	2,619	\$253.91	2%	2	\$695,447	2	\$672,500
89044	23	\$616,346	2,383	\$264.41	2%	N/A	N/A	N/A	N/A	89142	17	\$326,071	1,767	\$188.13	-12%	N/A	N/A	3	\$391,667
89046	N/A	N/A	N/A	N/A	0%	N/A	N/A	N/A	N/A	89143	13	\$474,574	2,137	\$231.41	1%	N/A	N/A	N/A	N/A
89052	63	\$859,511	2,625	\$309.13	12%	N/A	N/A	N/A	N/A	89144	14	\$782,643	2,227	\$340.67	15%	N/A	N/A	N/A	N/A
89054	N/A	N/A	N/A	N/A	0%	N/A	N/A	N/A	N/A	89145	23	\$454,713	1,743	\$249.03	2%	2	\$262,600	N/A	N/A
89074	24	\$535,896	2,208	\$251.64	1%	1	\$704,133	1	\$744,900	89146	11	\$572,786	2,481	\$229.21	-10%	N/A	N/A	N/A	N/A
89081	34	\$404,508	2,157	\$193.09	-10%	N/A	N/A	1	\$400,000	89147	30	\$476,780	2,023	\$248.21	12%	2	\$442,143	2	\$480,000
89084	33	\$457,156	2,174	\$220.26	4%	N/A	N/A	2	\$384,050	89148	41	\$519,327	2,058	\$257.84	3%	1	\$451,742	N/A	N/A
89085	3	\$430,000	2,258	\$190.04	0%	N/A	N/A	N/A	N/A	89149	41	\$550,029	2,287	\$240.44	-6%	N/A	N/A	N/A	N/A
89086	11	\$391,876	1,773	\$224.03	-4%	N/A	N/A	N/A	N/A	89155	N/A	N/A	N/A	N/A	0%	N/A	N/A	N/A	N/A
89101	15	\$334,743	1,251	\$272.89	65%	N/A	N/A	1	\$295,000	89156	22	\$338,199	1,487	\$238.97	22%	N/A	N/A	N/A	N/A
89102	13	\$449,577	1,701	\$269.16	16%	N/A	N/A	N/A	N/A	89158	N/A	N/A	N/A	N/A	0%	N/A	N/A	N/A	N/A
89103	8	\$438,875	1,633	\$273.28	25%	N/A	N/A	N/A	N/A	89161	1	\$1,478,000	3,102	\$476.47	19%	N/A	N/A	N/A	N/A
89104	18	\$343,333	1,342	\$260.97	10%	1	\$292,500	1	\$335,500	89166	55	\$483,352	2,105	\$232.78	1%	N/A	N/A	N/A	N/A
89106	7	\$271,448	1,453	\$191.35	-13%	1	\$286,000	N/A	N/A	89169	5	\$346,783	1,490	\$244.27	4%	N/A	N/A	N/A	N/A
89107	32	\$377,668	1,709	\$222.93	-4%	N/A	N/A	1	\$335,000	89178	32	\$456,097	2,007	\$231.66	6%	1	\$305,690	1	\$525,000
89108	41	\$353,214	1,520	\$235.08	6%	N/A	N/A	1	\$600,000	89179	8	\$452,278	2,161	\$213.53	-4%	N/A	N/A	N/A	N/A
89109	3	\$641,667	2,152	\$303.73	14%	N/A	N/A	N/A	N/A	89183	22	\$507,019	2,075	\$251.90	8%	1	\$507,970	1	\$362,900
				•		-					1,601	\$550,077	2,098	\$252.88	-5%	29	\$385,914	32	\$449,578
														All alaskasia					



\$50K-\$249K SFR Activity 2024 VS 2023



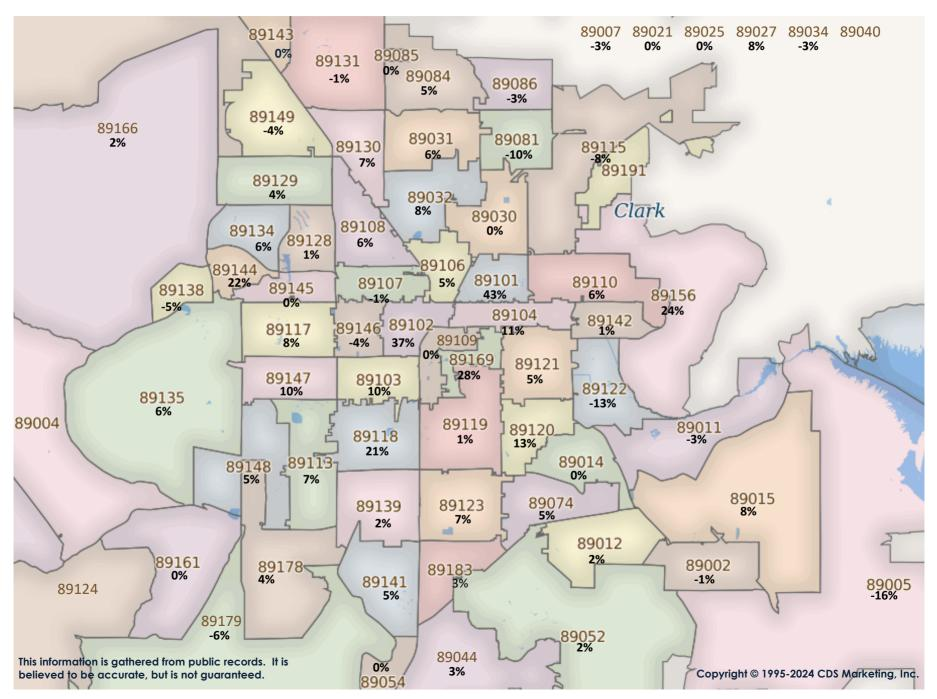


\$50K-\$249K SFR Activity 2024 VS 2023

<u>Zip</u> Code	<u>Full</u> Sales	Avg Price	Avg Sqft	<u>Avg</u> \$Sqft	YOY Diff	<u>TD</u> Sales	<u>TD</u> Avg Price	<u>REO</u> <u>Sales</u>	<u>REO</u> Avg Price	<u>Zip</u> Code	<u>Full</u> <u>Sales</u>	Avg Price	<u>Avg</u> Saft	<u>Avg</u> \$Sqft	YOY Diff	<u>TD</u> Sales	<u>TD</u> Avg Price	<u>REO</u> <u>Sales</u>	REO Avg Price
89002	N/A	N/A	N/A	N/A	0%	N/A	N/A	N/A	N/A	89110	5	\$172,096	1,300	\$135.25	15%	N/A	N/A	N/A	N/A
89004	N/A	N/A	N/A	N/A	0%	N/A	N/A	N/A	N/A	89113	N/A	N/A	N/A	N/A	0%	N/A	N/A	N/A	N/A
89005	N/A	N/A	N/A	N/A	0%	N/A	N/A	N/A	N/A	89115	5	\$194,506	1,157	\$165.15	8%	N/A	N/A	N/A	N/A
89007	N/A	N/A	N/A	N/A	0%	N/A	N/A	N/A	N/A	89117	N/A	N/A	N/A	N/A	0%	N/A	N/A	N/A	N/A
89011	1	\$170,000	780	\$217.95	119%	N/A	N/A	N/A	N/A	89118	1	\$242,380	1,536	\$157.80	0%	N/A	N/A	N/A	N/A
89012	N/A	N/A	N/A	N/A	0%	N/A	N/A	N/A	N/A	89119	1	\$193,854	2,281	\$84.99	0%	N/A	N/A	N/A	N/A
89014	N/A	N/A	N/A	N/A	0%	N/A	N/A	N/A	N/A	89120	2	\$205,345	1,458	\$143.67	-4%	1	\$200,000	N/A	N/A
89015	1	\$167,000	650	\$256.92	52%	1	\$199,000	N/A	N/A	89121	3	\$217,495	1,442	\$157.40	15%	1	\$50,024	N/A	N/A
89018	N/A	N/A	N/A	N/A	0%	N/A	N/A	N/A	N/A	89122	4	\$213,750	1,378	\$154.95	32%	N/A	N/A	N/A	N/A
89019	N/A	N/A	N/A	N/A	0%	N/A	N/A	N/A	N/A	89123	2	\$109,000	2,369	\$46.01	0%	N/A	N/A	N/A	N/A
89021	2	\$119,750	1,802	\$67.29	0%	N/A	N/A	N/A	N/A	89124	1	\$162,000	532	\$304.51	0%	N/A	N/A	N/A	N/A
89025	N/A	N/A	N/A	N/A	0%	N/A	N/A	N/A	N/A	89128	2	\$217,250	1,616	\$143.49	-1%	N/A	N/A	N/A	N/A
89027	N/A	N/A	N/A	N/A	0%	N/A	N/A	N/A	N/A	89129	N/A	N/A	N/A	N/A	0%	N/A	N/A	N/A	N/A
89029	1	\$210,000	1,500	\$140.00	0%	N/A	N/A	N/A	N/A	89130	1	\$219,000	3,566	\$61.41	4%	N/A	N/A	N/A	N/A
89030	8	\$163,709	1,124	\$147.27	-27%	2	\$196,639	N/A	N/A	89131	N/A	N/A	N/A	N/A	0%	N/A	N/A	N/A	N/A
89031	1	\$239,034	1,722	\$138.81	3%	N/A	N/A	N/A	N/A	89134	N/A	N/A	N/A	N/A	0%	N/A	N/A	N/A	N/A
89032	N/A	N/A	N/A	N/A	0%	N/A	N/A	N/A	N/A	89135	1	\$125,000	1,143	\$109.36	0%	N/A	N/A	N/A	N/A
89034	N/A	N/A	N/A	N/A	0%	N/A	N/A	N/A	N/A	89138	N/A	N/A	N/A	N/A	0%	N/A	N/A	N/A	N/A
89039	N/A	N/A	N/A	N/A	0%	N/A	N/A	N/A	N/A	89139	N/A	N/A	N/A	N/A	0%	N/A	N/A	N/A	N/A
89040	2	\$105,000	1,018	\$107.55	0%	N/A	N/A	N/A	N/A	89141	N/A	N/A	N/A	N/A	0%	N/A	N/A	N/A	N/A
89044	N/A	N/A	N/A	N/A	0%	N/A	N/A	N/A	N/A	89142	4	\$125,428	1,468	\$84.08	-37%	N/A	N/A	N/A	N/A
89046	N/A	N/A	N/A	N/A	0%	N/A	N/A	N/A	N/A	89143	N/A	N/A	N/A	N/A	0%	N/A	N/A	N/A	N/A
89052	N/A	N/A	N/A	N/A	0%	N/A	N/A	N/A	N/A	89144	N/A	N/A	N/A	N/A	0%	N/A	N/A	N/A	N/A
89054	N/A	N/A	N/A	N/A	0%	N/A	N/A	N/A	N/A	89145	N/A	N/A	N/A	N/A	0%	1	\$226,100	N/A	N/A
89074	N/A	N/A	N/A	N/A	0%	N/A	N/A	N/A	N/A	89146	N/A	N/A	N/A	N/A	0%	N/A	N/A	N/A	N/A
89081	N/A	N/A	N/A	N/A	0%	N/A	N/A	N/A	N/A	89147	N/A	N/A	N/A	N/A	0%	N/A	N/A	N/A	N/A
89084	N/A	N/A	N/A	N/A	0%	N/A	N/A	N/A	N/A	89148	N/A	N/A	N/A	N/A	0%	N/A	N/A	N/A	N/A
89085	N/A	N/A	N/A	N/A	0%	N/A	N/A	N/A	N/A	89149	1	\$234,000	964	\$242.74	0%	N/A	N/A	N/A	N/A
89086	N/A	N/A	N/A	N/A	0%	N/A	N/A	N/A	N/A	89155	N/A	N/A	N/A	N/A	0%	N/A	N/A	N/A	N/A
89101	4	\$174,012	1,260	\$137.63	1%	N/A	N/A	N/A	N/A	89156	3	\$236,333	1,112	\$213.01	10%	N/A	N/A	N/A	N/A
89102	1	\$238,000	1,862	\$127.82	-2%	N/A	N/A	N/A	N/A	89158	N/A	N/A	N/A	N/A	0%	N/A	N/A	N/A	N/A
89103	N/A	N/A	N/A	N/A	0%	N/A	N/A	N/A	N/A	89161	N/A	N/A	N/A	N/A	0%	N/A	N/A	N/A	N/A
89104	1	\$215,000	1,102	\$195.10	67%	N/A	N/A	N/A	N/A	89166	N/A	N/A	N/A	N/A	0%	N/A	N/A	N/A	N/A
89106	2	\$103,046	1,390	\$87.86	-28%	N/A	N/A	N/A	N/A	89169	1	\$130,917	1,436	\$91.17	-10%	N/A	N/A	N/A	N/A
89107	4	\$192,267	1,283	\$156.37	34%	N/A	N/A	N/A	N/A	89178	2	\$231,720	1,579	\$150.02	25%	N/A	N/A	N/A	N/A
89108	4	\$136,589	1,133	\$120.38	10%	N/A	N/A	N/A	N/A	89179	N/A	N/A	N/A	N/A	0%	N/A	N/A	N/A	N/A
89109	N/A	N/A	N/A	N/A	0%	N/A	N/A	N/A	N/A	89183	N/A	N/A	N/A	N/A	0%	N/A	N/A	N/A	N/A
		* * *		***	- / -				, .	Totals	71	\$177,475	1,360	\$141.20	119%	6	\$178,067	0	
				- c					- 15 1 4 - 1		A			All alaskasia					



\$250K to \$699K SFR Activity 2024 VS 2023



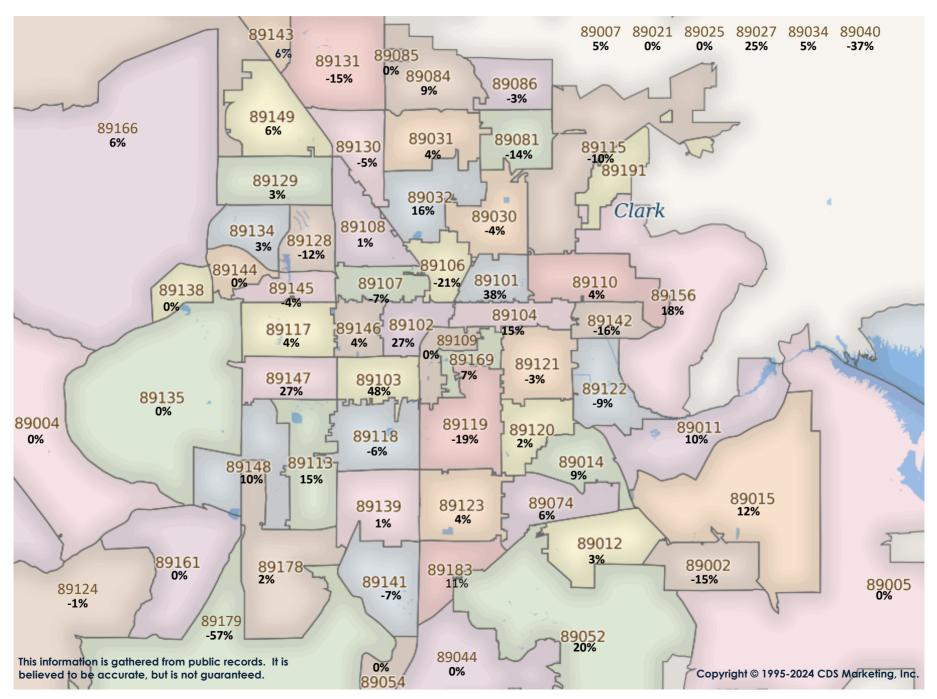


\$250K to \$699K SFR Activity 2024 VS 2023

<u>Zip</u> Code	<u>Full</u> Sales	Avg Price	Avg Sqft	<u>Avg</u> \$Sqft	YOY Diff	<u>TD</u> Sales	<u>TD</u> Avg Price	REO Sales	<u>REO</u> Avg Price	<u>Zip</u> Code	<u>Full</u> Sales	Avg Price	Avg Sqft	Avg \$Sqft	YOY Diff	<u>TD</u> Sales	<u>TD</u> Avg Price	<u>REO</u> <u>Sales</u>	<u>REO</u> Avg Price
89002	25	\$428,368	1,923	\$227.77	-1%	1	\$383,429	1	\$405,000	89110	23	\$373,243	1,554	\$244.18	6%	N/A	N/A	N/A	N/A
89004	N/A	N/A	N/A	N/A	N/A	N/A	N/A	N/A	N/A	89113	23	\$495,492	2,073	\$244.81	7%	N/A	N/A	N/A	N/A
89005	9	\$473,611	1,718	\$286.32	-16%	N/A	N/A	N/A	N/A	89115	12	\$356,888	1,720	\$212.68	-8%	1	\$310,288	N/A	N/A
89007	1	\$469,000	1,616	\$290.22	27%	N/A	N/A	N/A	N/A	89117	28	\$493,513	2,098	\$240.46	8%	N/A	N/A	N/A	N/A
89011	47	\$484,845	2,013	\$245.90	-3%	2	\$272,550	N/A	N/A	89118	11	\$499,455	2,269	\$229.96	21%	N/A	N/A	N/A	N/A
89012	16	\$458,497	1,941	\$249.71	2%	N/A	N/A	1	\$575,000	89119	6	\$397,833	2,018	\$200.13	1%	1	\$260,500	N/A	N/A
89014	20	\$487,251	2,115	\$242.95	0%	1	\$370,136	N/A	N/A	89120	15	\$425,867	2,091	\$216.16	13%	1	\$400,000	N/A	N/A
89015	39	\$449,064	1,898	\$251.03	8%	N/A	N/A	2	\$445,000	89121	31	\$380,742	1,754	\$223.04	5%	N/A	N/A	N/A	N/A
89018	1	\$385,000	2,022	\$190.41	14%	N/A	N/A	N/A	N/A	89122	22	\$362,485	1,654	\$221.57	-13%	N/A	N/A	2	\$387,500
89019	N/A	N/A	N/A	N/A	0%	N/A	N/A	N/A	N/A	89123	30	\$436,111	1,785	\$255.76	7%	1	\$407,100	2	\$422,500
89021	N/A	N/A	N/A	N/A	0%	N/A	N/A	N/A	N/A	89124	N/A	N/A	N/A	N/A	N/A	N/A	N/A	N/A	N/A
89025	N/A	N/A	N/A	N/A	0%	N/A	N/A	N/A	N/A	89128	23	\$452,196	1,924	\$238.90	1%	N/A	N/A	N/A	N/A
89027	5	\$419,000	1,581	\$267.95	8%	N/A	N/A	N/A	N/A	89129	32	\$430,385	1,855	\$238.32	4%	1	\$486,000	N/A	N/A
89029	2	\$340,000	1,563	\$217.71	-16%	N/A	N/A	N/A	N/A	89130	29	\$448,375	1,985	\$233.72	7%	N/A	N/A	N/A	N/A
89030	20	\$312,725	1,292	\$253.68	0%	N/A	N/A	N/A	N/A	89131	34	\$465,303	2,155	\$220.94	-1%	N/A	N/A	1	\$400,000
89031	66	\$417,870	1,847	\$232.27	6%	N/A	N/A	1	\$315,100	89134	23	\$473,802	1,673	\$288.57	6%	N/A	N/A	1	\$450,000
89032	23	\$381,743	1,640	\$242.50	8%	1	\$271,000	3	\$400,000	89135	26	\$554,960	2,094	\$277.59	6%	N/A	N/A	N/A	N/A
89034	11	\$411,461	1,527	\$269.02	-3%	N/A	N/A	N/A	N/A	89138	15	\$565,669	1,820	\$315.74	-5%	N/A	N/A	N/A	N/A
89039	N/A	N/A	N/A	N/A	N/A	N/A	N/A	N/A	N/A	89139	37	\$466,377	2,103	\$227.66	2%	1	\$357,241	1	\$685,000
89040	N/A	N/A	N/A	N/A	N/A	N/A	N/A	N/A	N/A	89141	42	\$489,257	2,171	\$233.37	5%	1	\$450,000	1	\$575,000
89044	16	\$513,184	2,088	\$253.44	3%	N/A	N/A	N/A	N/A	89142	13	\$387,808	1,859	\$220.15	1%	N/A	N/A	3	\$391,667
89046	N/A	N/A	N/A	N/A	0%	N/A	N/A	N/A	N/A	89143	12	\$443,123	2,038	\$229.39	0%	N/A	N/A	N/A	N/A
89052	33	\$507,479	1,878	\$278.47	2%	N/A	N/A	N/A	N/A	89144	8	\$452,750	1,468	\$316.59	22%	N/A	N/A	N/A	N/A
89054	N/A	N/A	N/A	N/A	0%	N/A	N/A	N/A	N/A	89145	22	\$374,245	1,606	\$239.10	0%	1	\$299,100	N/A	N/A
89074	21	\$476,262	1,948	\$253.83	5%	N/A	N/A	N/A	N/A	89146	9	\$487,850	2,348	\$211.79	-4%	N/A	N/A	N/A	N/A
89081	34	\$404,508	2,157	\$193.09	-10%	N/A	N/A	1	\$400,000	89147	28	\$445,478	1,863	\$250.66	10%	2	\$442,143	2	\$480,000
89084	33	\$457,156	2,174	\$220.26	5%	N/A	N/A	2	\$384,050	89148	35	\$474,849	1,944	\$249.29	5%	1	\$451,742	N/A	N/A
89085	3	\$430,000	2,258	\$190.04	0%	N/A	N/A	N/A	N/A	89149	31	\$438,748	1,977	\$228.03	-4%	N/A	N/A	N/A	N/A
89086	11	\$391,876	1,773	\$224.03	-3%	N/A	N/A	N/A	N/A	89155	N/A	N/A	N/A	N/A	0%	N/A	N/A	N/A	N/A
89101	10	\$322,510	1,253	\$262.84	43%	N/A	N/A	1	\$295,000	89156	19	\$354,283	1,547	\$243.07	24%	N/A	N/A	N/A	N/A
89102	10	\$389,700	1,483	\$274.13	37%	N/A	N/A	N/A	N/A	89158	N/A	N/A	N/A	N/A	0%	N/A	N/A	N/A	N/A
89103	8	\$438,875	1,633	\$273.28	10%	N/A	N/A	N/A	N/A	89161	N/A	N/A	N/A	N/A	0%	N/A	N/A	N/A	N/A
89104	17	\$350,882	1,356	\$264.85	11%	1	\$292,500	1	\$335,500	89166	49	\$454,375	1,988	\$232.01	2%	N/A	N/A	N/A	N/A
89106	5	\$338,809	1,478	\$232.74	5%	1	\$286,000	N/A	N/A	89169	4	\$400,750	1,503	\$282.54	28%	N/A	N/A	N/A	N/A
89107	25	\$347,932	1,581	\$228.99	-1%	N/A	N/A	1	\$335,000	89178	29	\$460,574	2,045	\$230.02	4%	1	\$305,690	1	\$525,000
89108	37	\$376,632	1,562	\$247.48	6%	N/A	N/A	1	\$600,000	89179	8	\$452,278	2,161	\$213.53	-6%	N/A	N/A	N/A	N/A
89109	2	\$582,500	1,964	\$305.34	0%	N/A	N/A	N/A	N/A	89183	20	\$433,471	1,840	\$243.24	3%	1	\$507,970	1	\$362,900
	'		· · · · · · · · ·							Totals	1,299	\$438,783	1,883	\$241.34	-1%	20	\$363,404	30	\$429,053



\$399K or Less SFR Activity 2024 VS 2023



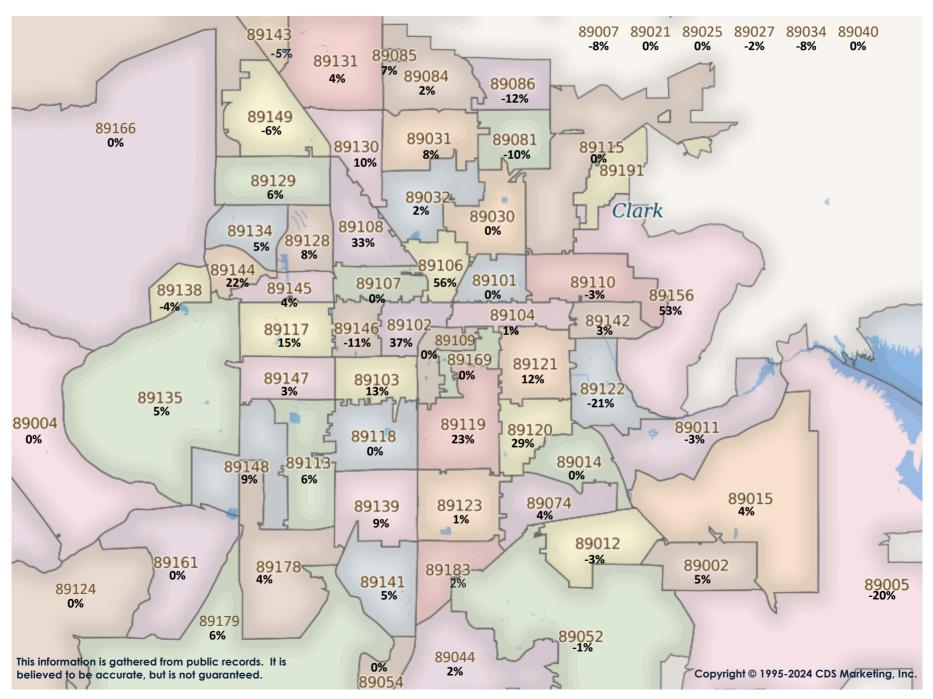


\$399K or Less SFR Activity 2024 VS 2023

<u>Zip</u> Code	<u>Full</u> Sales	Avg Price	Avg Sqft	<u>Avg</u> \$Sqft	YOY Diff	<u>TD</u> Sales	<u>TD</u> Avg Price	<u>REO</u> <u>Sales</u>	<u>REO</u> Avg Price	<u>Zip</u> Code	<u>Full</u> Sales	Avg Price	<u>Avg</u> Saft	<u>Avg</u> \$Sqft	YOY Diff	<u>TD</u> Sales	<u>TD</u> Avg Price	<u>REO</u> <u>Sales</u>	<u>REO</u> Avg Price
89002	8	\$334,156	1,675	\$204.32	-15%	1	\$383,429	N/A	N/A	89110	21	\$300,075	1,366	\$221.14	4%	N/A	N/A	N/A	N/A
89004	N/A	N/A	N/A	N/A	0%	N/A	N/A	N/A	N/A	89113	3	\$381,633	1,446	\$269.92	15%	N/A	N/A	N/A	N/A
89005	N/A	N/A	N/A	N/A	0%	N/A	N/A	N/A	N/A	89115	15	\$283,679	1,422	\$198.98	-10%	1	\$310,288	N/A	N/A
89007	N/A	N/A	N/A	N/A	0%	N/A	N/A	N/A	N/A	89117	4	\$379,000	1,640	\$239.62	4%	N/A	N/A	N/A	N/A
89011	10	\$348,591	1,458	\$248.16	10%	2	\$272,550	N/A	N/A	89118	4	\$327,345	1,461	\$236.68	-6%	N/A	N/A	N/A	N/A
89012	6	\$354,750	1,584	\$257.55	3%	N/A	N/A	N/A	N/A	89119	5	\$318,771	2,100	\$155.53	-19%	1	\$260,500	N/A	N/A
89014	3	\$378,650	1,315	\$287.96	9%	1	\$370,136	N/A	N/A	89120	9	\$307,077	1,602	\$193.45	2%	1	\$200,000	N/A	N/A
89015	16	\$341,538	1,355	\$263.16	12%	1	\$199,000	1	\$385,000	89121	23	\$322,282	1,586	\$210.75	-3%	1	\$50,024	N/A	N/A
89018	1	\$385,000	2,022	\$190.41	14%	N/A	N/A	N/A	N/A	89122	21	\$322,318	1,528	\$211.36	-9%	N/A	N/A	1	\$350,000
89019	N/A	N/A	N/A	N/A	0%	N/A	N/A	N/A	N/A	89123	12	\$309,253	1,567	\$225.29	4%	N/A	N/A	N/A	N/A
89021	2	\$119,750	1,802	\$67.29	0%	N/A	N/A	N/A	N/A	89124	1	\$162,000	532	\$304.51	-1%	N/A	N/A	N/A	N/A
89025	N/A	N/A	N/A	N/A	0%	N/A	N/A	N/A	N/A	89128	7	\$314,571	1,472	\$221.59	-12%	N/A	N/A	N/A	N/A
89027	2	\$320,000	1,109	\$288.99	25%	N/A	N/A	N/A	N/A	89129	12	\$356,383	1,541	\$239.66	3%	N/A	N/A	N/A	N/A
89029	3	\$296,667	1,542	\$191.81	-22%	N/A	N/A	N/A	N/A	89130	9	\$325,111	1,661	\$220.89	-5%	N/A	N/A	N/A	N/A
89030	28	\$270,149	1,244	\$223.28	-4%	2	\$196,639	N/A	N/A	89131	6	\$359,250	1,779	\$208.61	-15%	N/A	N/A	N/A	N/A
89031	36	\$357,989	1,570	\$234.65	4%	N/A	N/A	1	\$315,100	89134	5	\$372,342	1,292	\$290.45	3%	N/A	N/A	N/A	N/A
89032	15	\$356,953	1,396	\$260.64	16%	1	\$271,000	N/A	N/A	89135	1	\$125,000	1,143	\$109.36	0%	N/A	N/A	N/A	N/A
89034	6	\$358,012	1,357	\$264.80	5%	N/A	N/A	N/A	N/A	89138	1	\$388,014	1,713	\$226.51	0%	N/A	N/A	N/A	N/A
89039	N/A	N/A	N/A	N/A	0%	N/A	N/A	N/A	N/A	89139	12	\$365,126	1,556	\$238.41	1%	1	\$357,241	N/A	N/A
89040	2	\$105,000	1,018	\$107.55	-37%	N/A	N/A	N/A	N/A	89141	4	\$367,561	1,759	\$211.63	-7%	N/A	N/A	N/A	N/A
89044	N/A	N/A	N/A	N/A	0%	N/A	N/A	N/A	N/A	89142	12	\$265,143	1,435	\$186.83	-16%	N/A	N/A	2	\$372,500
89046	N/A	N/A	N/A	N/A	0%	N/A	N/A	N/A	N/A	89143	6	\$370,000	1,573	\$241.81	6%	N/A	N/A	N/A	N/A
89052	7	\$357,253	1,201	\$300.96	20%	N/A	N/A	N/A	N/A	89144	1	\$365,000	1,042	\$350.29	0%	N/A	N/A	N/A	N/A
89054	N/A	N/A	N/A	N/A	0%	N/A	N/A	N/A	N/A	89145	15	\$346,293	1,531	\$233.24	-4%	2	\$262,600	N/A	N/A
89074	5	\$358,800	1,414	\$262.68	6%	N/A	N/A	N/A	N/A	89146	1	\$380,000	1,731	\$219.53	4%	N/A	N/A	N/A	N/A
89081	16	\$356,888	1,972	\$184.50	-14%	N/A	N/A	N/A	N/A	89147	11	\$369,136	1,459	\$267.28	27%	1	\$346,100	N/A	N/A
89084	7	\$361,043	1,497	\$246.45	9%	N/A	N/A	2	\$384,050	89148	9	\$376,211	1,589	\$241.65	10%	N/A	N/A	N/A	N/A
89085	1	\$335,000	2,043	\$163.97	0%	N/A	N/A	N/A	N/A	89149	15	\$352,220	1,486	\$240.60	6%	N/A	N/A	N/A	N/A
89086	7	\$378,662	1,625	\$235.06	-3%	N/A	N/A	N/A	N/A	89155	N/A	N/A	N/A	N/A	0%	N/A	N/A	N/A	N/A
89101	14	\$280,082	1,255	\$227.06	38%	N/A	N/A	1	\$295,000	89156	20	\$325,519	1,431	\$237.90	18%	N/A	N/A	N/A	N/A
89102	9	\$336,667	1,386	\$258.87	27%	N/A	N/A	N/A	N/A	89158	N/A	N/A	N/A	N/A	0%	N/A	N/A	N/A	N/A
89103	2	\$364,000	1,240	\$292.79	48%	N/A	N/A	N/A	N/A	89161	N/A	N/A	N/A	N/A	0%	N/A	N/A	N/A	N/A
89104	15	\$322,333	1,284	\$257.87	15%	1	\$292,500	1	\$335,500	89166	10	\$383,970	1,664	\$234.48	6%	N/A	N/A	N/A	N/A
89106	6	\$247,849	1,409	\$183.12	-21%	1	\$286,000	N/A	N/A	89169	3	\$281,972	1,223	\$249.28	7%	N/A	N/A	N/A	N/A
89107	25	\$310,455	1,512	\$212.75	-7%	N/A	N/A	1	\$335,000	89178	7	\$340,667	1,641	\$208.55	2%	1	\$305,690	N/A	N/A
89108	34	\$317,052	1,409	\$228.38	1%	N/A	N/A	N/A	N/A	89179	1	\$266,723	2,476	\$107.72	-57%	N/A	N/A	N/A	N/A
89109	N/A	N/A	N/A	N/A	0%	N/A	N/A	N/A	N/A	89183	9	\$360,492	1,464	\$248.94	11%	N/A	N/A	1	\$362,900
										Totals	581	\$329,011	1,489	\$229.16	-15%	19	\$268,183	11	\$353,782



\$400K to 749K SFR Activity 2024 VS 2023



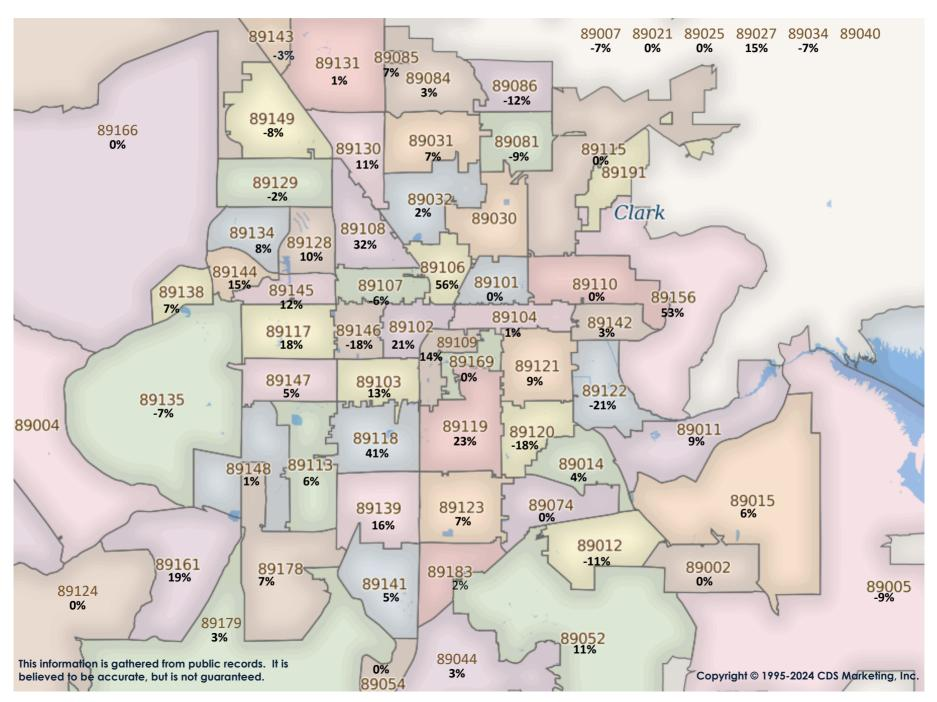


\$400K to 749K SFR Activity 2024 VS 2023

<u>Zip</u> Code	<u>Full</u> Sales	Avg Price	Avg Sqft	Avg \$Sqft	YOY Diff	<u>TD</u> Sales	<u>TD</u> Avg Price	REO Sales	REO Avg Price	<u>Zip</u> Code	<u>Full</u> Sales	Avg Price	<u>Avg</u> Sqft	<u>Avg</u> \$Sqft	YOY Diff	<u>TD</u> Sales	<u>TD</u> Avg Price	<u>REO</u> <u>Sales</u>	<u>REO</u> <u>Avg Price</u>
89002	18	\$485,775	2,157	\$235.03	5%	N/A	N/A	1	\$405,000	89110	8	\$480,438	2,160	\$229.57	-3%	N/A	N/A	N/A	N/A
89004	N/A	N/A	N/A	N/A	0%	N/A	N/A	N/A	N/A	89113	20	\$512,570	2,167	\$241.05	6%	N/A	N/A	N/A	N/A
89005	9	\$473,611	1,718	\$286.32	-20%	N/A	N/A	N/A	N/A	89115	2	\$500,000	2,550	\$196.57	0%	N/A	N/A	N/A	N/A
89007	1	\$469,000	1,616	\$290.22	0%	N/A	N/A	N/A	N/A	89117	25	\$521,495	2,218	\$239.94	15%	N/A	N/A	N/A	N/A
89011	42	\$531,313	2,134	\$252.17	-3%	N/A	N/A	N/A	N/A	89118	8	\$553,375	2,582	\$217.58	0%	N/A	N/A	N/A	N/A
89012	10	\$520,745	2,156	\$245.00	-3%	N/A	N/A	1	\$575,000	89119	2	\$493,500	1,944	\$254.06	23%	N/A	N/A	N/A	N/A
89014	17	\$506,416	2,256	\$235.00	0%	N/A	N/A	N/A	N/A	89120	8	\$504,375	2,484	\$223.59	29%	1	\$400,000	N/A	N/A
89015	28	\$539,207	2,373	\$238.99	4%	N/A	N/A	1	\$505,000	89121	11	\$458,455	2,020	\$230.85	12%	N/A	N/A	N/A	N/A
89018	N/A	N/A	N/A	N/A	0%	N/A	N/A	N/A	N/A	89122	5	\$412,200	1,964	\$211.16	-21%	N/A	N/A	1	\$425,000
89019	N/A	N/A	N/A	N/A	0%	N/A	N/A	N/A	N/A	89123	20	\$479,514	1,974	\$253.06	1%	1	\$407,100	2	\$422,500
89021	N/A	N/A	N/A	N/A	0%	N/A	N/A	N/A	N/A	89124	N/A	N/A	N/A	N/A	0%	N/A	N/A	N/A	N/A
89025	N/A	N/A	N/A	N/A	0%	N/A	N/A	N/A	N/A	89128	19	\$492,632	2,117	\$235.20	8%	N/A	N/A	N/A	N/A
89027	3	\$485,000	1,896	\$253.92	-2%	N/A	N/A	N/A	N/A	89129	21	\$486,463	2,108	\$236.34	6%	1	\$486,000	N/A	N/A
89029	N/A	N/A	N/A	N/A	0%	N/A	N/A	N/A	N/A	89130	23	\$510,690	2,206	\$242.58	10%	N/A	N/A	N/A	N/A
89030	N/A	N/A	N/A	N/A	0%	N/A	N/A	N/A	N/A	89131	29	\$495,683	2,265	\$223.78	4%	N/A	N/A	1	\$400,000
89031	31	\$481,640	2,165	\$226.48	8%	N/A	N/A	N/A	N/A	89134	19	\$514,776	1,820	\$288.10	5%	N/A	N/A	1	\$450,000
89032	8	\$428,225	2,097	\$208.48	2%	N/A	N/A	3	\$400,000	89135	27	\$560,887	2,094	\$279.92	5%	N/A	N/A	N/A	N/A
89034	5	\$475,600	1,731	\$274.09	-8%	N/A	N/A	N/A	N/A	89138	17	\$603,060	1,899	\$323.71	-4%	N/A	N/A	N/A	N/A
89039	N/A	N/A	N/A	N/A	0%	N/A	N/A	N/A	N/A	89139	25	\$514,977	2,365	\$222.49	9%	N/A	N/A	1	\$685,000
89040	N/A	N/A	N/A	N/A	0%	N/A	N/A	N/A	N/A	89141	39	\$507,784	2,270	\$233.88	5%	1	\$450,000	1	\$575,000
89044	16	\$513,184	2,088	\$253.44	2%	N/A	N/A	N/A	N/A	89142	5	\$472,300	2,565	\$191.26	3%	N/A	N/A	1	\$430,000
89046	N/A	N/A	N/A	N/A	0%	N/A	N/A	N/A	N/A	89143	6	\$516,246	2,502	\$216.97	-5%	N/A	N/A	N/A	N/A
89052	31	\$577,126	2,175	\$272.13	-1%	N/A	N/A	N/A	N/A	89144	7	\$465,286	1,529	\$311.78	22%	N/A	N/A	N/A	N/A
89054	N/A	N/A	N/A	N/A	0%	N/A	N/A	N/A	N/A	89145	7	\$434,143	1,766	\$251.65	4%	N/A	N/A	N/A	N/A
89074	16	\$512,969	2,115	\$251.06	4%	1	\$704,133	1	\$744,900	89146	8	\$501,331	2,425	\$210.83	-11%	N/A	N/A	N/A	N/A
89081	18	\$446,836	2,321	\$200.72	-10%	N/A	N/A	1	\$400,000	89147	17	\$494,876	2,124	\$239.90	3%	1	\$538,185	2	\$480,000
89084	26	\$483,033	2,357	\$213.21	2%	N/A	N/A	N/A	N/A	89148	28	\$524,518	2,077	\$257.65	9%	1	\$451,742	N/A	N/A
89085	2	\$477,500	2,366	\$203.07	7%	N/A	N/A	N/A	N/A	89149	18	\$514,272	2,338	\$224.10	-6%	N/A	N/A	N/A	N/A
89086	4	\$415,000	2,031	\$204.74	-12%	N/A	N/A	N/A	N/A	89155	N/A	N/A	N/A	N/A	0%	N/A	N/A	N/A	N/A
89101	N/A	N/A	N/A	N/A	0%	N/A	N/A	N/A	N/A	89156	2	\$465,000	2,047	\$249.68	53%	N/A	N/A	N/A	N/A
89102	2	\$552,500	2,110	\$269.63	37%	N/A	N/A	N/A	N/A	89158	N/A	N/A	N/A	N/A	0%	N/A	N/A	N/A	N/A
89103	6	\$463,833	1,764	\$266.78	13%	N/A	N/A	N/A	N/A	89161	N/A	N/A	N/A	N/A	0%	N/A	N/A	N/A	N/A
89104	3	\$448,333	1,631	\$276.49	1%	N/A	N/A	N/A	N/A	89166	44	\$499,311	2,180	\$232.16	0%	N/A	N/A	N/A	N/A
89106	1	\$413,043	1,716	\$240.70	56%	N/A	N/A	N/A	N/A	89169	2	\$444,000	1,890	\$236.75	0%	N/A	N/A	N/A	N/A
89107	4	\$426,500	1,714	\$257.86	0%	N/A	N/A	N/A	N/A	89178	24	\$476,476	2,124	\$229.62	4%	N/A	N/A	1	\$525,000
89108	7	\$528,857	2,057	\$267.60	33%	N/A	N/A	1	\$600,000	89179	7	\$478,786	2,116	\$228.65	6%	N/A	N/A	N/A	N/A
89109	2	\$582,500	1,964	\$305.34	0%	N/A	N/A	N/A	N/A	89183	11	\$493,182	2,148	\$238.59	2%	1	\$507,970	N/A	N/A
							<u> </u>			Totals	824	\$505,568	2,156	\$242.55	5%	8	\$493,141	20	\$486,245



\$400K Plus SFR Activity 2024 VS 2023



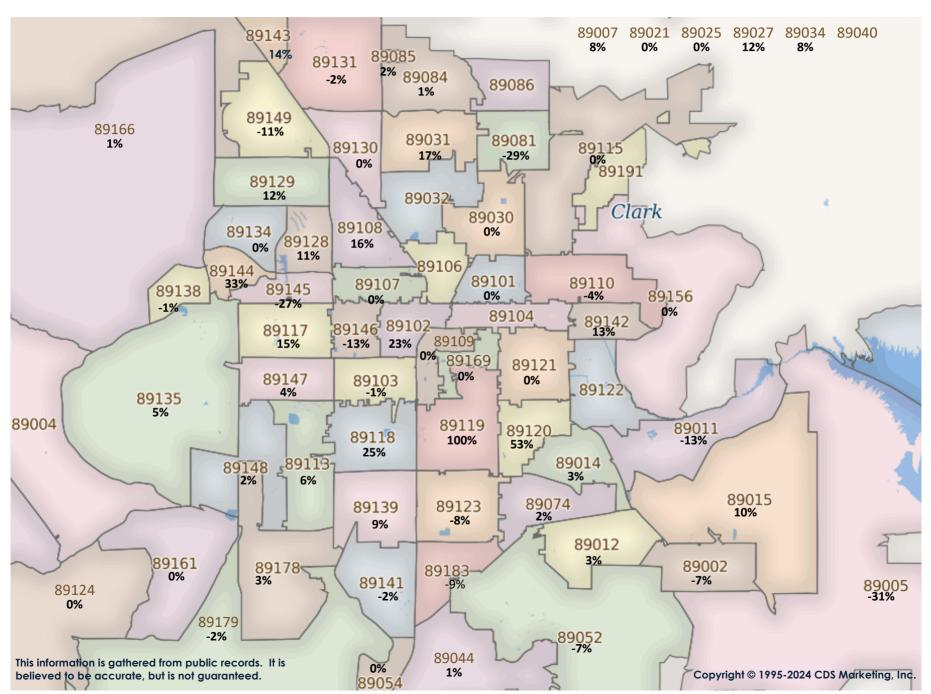


\$400K Plus SFR Activity 2024 VS 2023

<u>Zip</u> Code	<u>Full</u> Sales	<u>Avg</u> <u>Price</u>	Avg Sqft	Avg \$Sqft	YOY Diff	<u>TD</u> <u>Sales</u>	<u>ID</u> Avg Price	<u>REO</u> <u>Sales</u>	<u>REO</u> <u>Avg Price</u>	<u>Zip</u> Code	<u>Full</u> Sales	Avg Price	<u>Avg</u> <u>Sqft</u>	Avg \$Sqft	YOY Diff	<u>TD</u> Sales	<u>TD</u> Avg Price	<u>REO</u> <u>Sales</u>	<u>REO</u> <u>Avg Price</u>
89002	18	\$485,775	2,157	\$235.03	0%	N/A	N/A	1	\$405,000	89110	8	\$480,438	2,160	\$229.57	0%	N/A	N/A	N/A	N/A
89004	N/A	N/A	N/A	N/A	N/A	N/A	N/A	N/A	N/A	89113	27	\$729,034	2,830	\$250.57	6%	N/A	N/A	N/A	N/A
89005	11	\$659,171	2,154	\$296.09	-9%	N/A	N/A	N/A	N/A	89115	2	\$500,000	2,550	\$196.57	0%	N/A	N/A	N/A	N/A
89007	1	\$469,000	1,616	\$290.22	0%	N/A	N/A	N/A	N/A	89117	38	\$779,628	2,718	\$274.32	18%	N/A	N/A	N/A	N/A
89011	51	\$749,326	2,355	\$294.53	9%	N/A	N/A	N/A	N/A	89118	9	\$991,889	2,864	\$291.01	41%	N/A	N/A	N/A	N/A
89012	18	\$1,385,969	3,348	\$337.59	-11%	N/A	N/A	1	\$575,000	89119	2	\$493,500	1,944	\$254.06	23%	N/A	N/A	N/A	N/A
89014	18	\$544,949	2,322	\$241.38	4%	N/A	N/A	N/A	N/A	89120	9	\$543,889	2,700	\$220.31	-18%	1	\$400,000	N/A	N/A
89015	28	\$539,207	2,373	\$238.99	6%	N/A	N/A	1	\$505,000	89121	11	\$458,455	2,020	\$230.85	9%	N/A	N/A	N/A	N/A
89018	N/A	N/A	N/A	N/A	0%	N/A	N/A	N/A	N/A	89122	5	\$412,200	1,964	\$211.16	-21%	N/A	N/A	1	\$425,000
89019	N/A	N/A	N/A	N/A	0%	N/A	N/A	N/A	N/A	89123	21	\$492,394	2,021	\$253.08	7%	1	\$407,100	2	\$422,500
89021	N/A	N/A	N/A	N/A	0%	N/A	N/A	N/A	N/A	89124	N/A	N/A	N/A	N/A	0%	N/A	N/A	N/A	N/A
89025	N/A	N/A	N/A	N/A	0%	N/A	N/A	N/A	N/A	89128	26	\$637,500	2,431	\$253.57	10%	N/A	N/A	N/A	N/A
89027	6	\$824,167	2,506	\$309.38	15%	N/A	N/A	N/A	N/A	89129	26	\$623,874	2,474	\$247.10	-2%	1	\$486,000	N/A	N/A
89029	N/A	N/A	N/A	N/A	N/A	N/A	N/A	N/A	N/A	89130	23	\$510,690	2,206	\$242.58	11%	N/A	N/A	N/A	N/A
89030	N/A	N/A	N/A	N/A	N/A	N/A	N/A	N/A	N/A	89131	39	\$596,277	2,682	\$225.30	1%	1	\$1,210,000	1	\$400,000
89031	31	\$481,640	2,165	\$226.48	7%	N/A	N/A	N/A	N/A	89134	27	\$725,213	2,379	\$298.52	8%	N/A	N/A	1	\$450,000
89032	8	\$428,225	2,097	\$208.48	2%	N/A	N/A	3	\$400,000	89135	43	\$1,218,371	2,848	\$370.90	-7%	N/A	N/A	N/A	N/A
89034	6	\$521,333	1,831	\$282.03	-7%	N/A	N/A	N/A	N/A	89138	38	\$1,024,140	2,590	\$383.57	7%	N/A	N/A	N/A	N/A
89039	N/A	N/A	N/A	N/A	0%	N/A	N/A	N/A	N/A	89139	28	\$565,913	2,374	\$241.70	16%	N/A	N/A	1	\$685,000
89040	N/A	N/A	N/A	N/A	N/A	N/A	N/A	N/A	N/A	89141	47	\$767,786	2,692	\$257.51	5%	2	\$695,447	2	\$672,500
89044	23	\$616,346	2,383	\$264.41	3%	N/A	N/A	N/A	N/A	89142	5	\$472,300	2,565	\$191.26	3%	N/A	N/A	1	\$430,000
89046	N/A	N/A	N/A	N/A	0%	N/A	N/A	N/A	N/A	89143	7	\$564,209	2,621	\$222.50	-3%	N/A	N/A	N/A	N/A
89052	56	\$922,293	2,803	\$310.15	11%	N/A	N/A	N/A	N/A	89144	13	\$814,769	2,318	\$339.93	15%	N/A	N/A	N/A	N/A
89054	N/A	N/A	N/A	N/A	0%	N/A	N/A	N/A	N/A	89145	8	\$658,000	2,140	\$278.65	12%	N/A	N/A	N/A	N/A
89074	19	\$582,500	2,417	\$248.74	0%	1	\$704,133	1	\$744,900	89146	10	\$592,065	2,556	\$230.18	-18%	N/A	N/A	N/A	N/A
89081	18	\$446,836	2,321	\$200.72	-9%	N/A	N/A	1	\$400,000	89147	19	\$539,099	2,350	\$237.17	5%	1	\$538,185	2	\$480,000
89084	26	\$483,033	2,357	\$213.21	3%	N/A	N/A	N/A	N/A	89148	32	\$559,578	2,190	\$262.40	1%	1	\$451,742	N/A	N/A
89085	2	\$477,500	2,366	\$203.07	7%	N/A	N/A	N/A	N/A	89149	26	\$664,150	2,749	\$240.35	-8%	N/A	N/A	N/A	N/A
89086	4	\$415,000	2,031	\$204.74	-12%	N/A	N/A	N/A	N/A	89155	N/A	N/A	N/A	N/A	0%	N/A	N/A	N/A	N/A
89101	1	\$1,100,000	1,203	\$914.38	0%	N/A	N/A	N/A	N/A	89156	2	\$465,000	2,047	\$249.68	53%	N/A	N/A	N/A	N/A
89102	4	\$703,625	2,410	\$292.30	21%	N/A	N/A	N/A	N/A	89158	N/A	N/A	N/A	N/A	0%	N/A	N/A	N/A	N/A
89103	6	\$463,833	1,764	\$266.78	13%	N/A	N/A	N/A	N/A	89161	1	\$1,478,000	3,102	\$476.47	19%	N/A	N/A	N/A	N/A
89104	3	\$448,333	1,631	\$276.49	1%	N/A	N/A	N/A	N/A	89166	45	\$505,437	2,203	\$232.41	0%	N/A	N/A	N/A	N/A
89106	1	\$413,043	1,716	\$240.70	56%	N/A	N/A	N/A	N/A	89169	2	\$444,000	1,890	\$236.75	0%	N/A	N/A	N/A	N/A
89107	7	\$617,714	2,413	\$259.25	-6%	N/A	N/A	N/A	N/A	89178	25	\$488,417	2,109	\$238.13	7%	N/A	N/A	1	\$525,000
89108	7	\$528,857	2,057	\$267.60	32%	N/A	N/A	1	\$600,000	89179	7	\$478,786	2,116	\$228.65	3%	N/A	N/A	N/A	N/A
89109	3	\$641,667	2,152	\$303.73	14%	N/A	N/A	N/A	N/A	89183	13	\$608,462	2,498	\$253.95	2%	1	\$507,970	N/A	N/A
	·	l					I			Totals	1,020	\$675,999	2,445	\$266.39	0%	10	\$609,602	21	\$499,757



\$500K to \$699K SFR Activity 2024 VS 2023



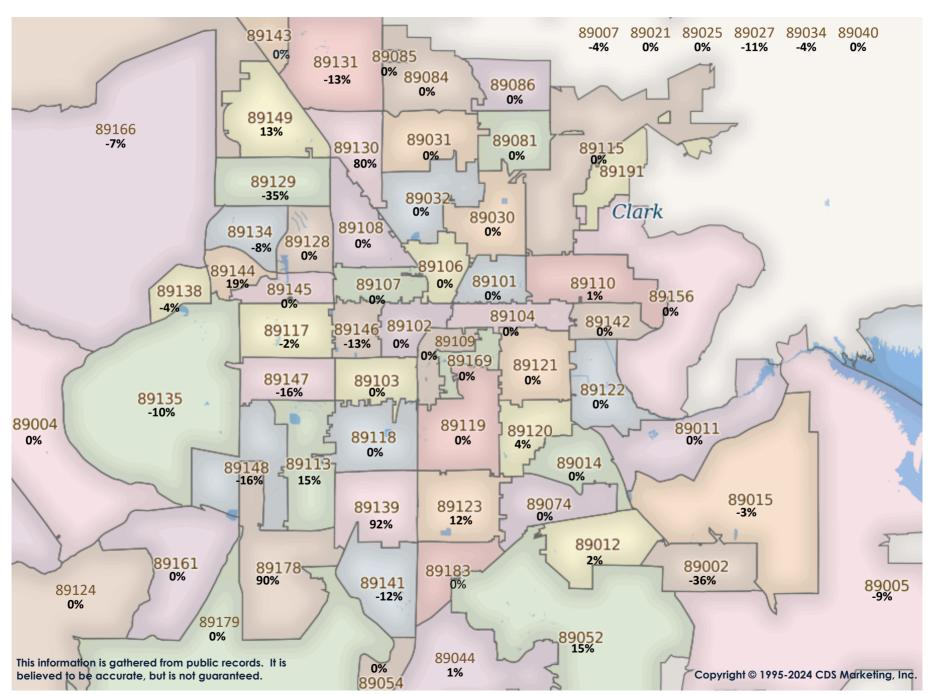


\$500K to \$699K SFR Activity 2024 VS 2023

<u>Zip</u> Code	<u>Full</u> <u>Sales</u>	Avg Price	Avg Sqft	<u>Avg</u> \$Sqft	YOY Diff	<u>TD</u> Sales	<u>TD</u> Avg Price	REO Sales	<u>REO</u> Avg Price	<u>Zip</u> Code	<u>Full</u> <u>Sales</u>	<u>Avg</u> <u>Price</u>	<u>Avg</u> <u>Sqft</u>	<u>Avg</u> \$Sqft	YOY Diff	<u>TD</u> Sales	<u>TD</u> Avg Price	<u>REO</u> <u>Sales</u>	REO Avg Price
89002	6	\$549,000	2,558	\$218.00	-7%	N/A	N/A	N/A	N/A	89110	1	\$660,000	2,802	\$235.55	-4%	N/A	N/A	N/A	N/A
89004	N/A	N/A	N/A	N/A	N/A	N/A	N/A	N/A	N/A	89113	11	\$563,855	2,436	\$235.88	6%	N/A	N/A	N/A	N/A
89005	2	\$585,250	2,276	\$259.22	-31%	N/A	N/A	N/A	N/A	89115	1	\$550,000	2,494	\$220.53	0%	N/A	N/A	N/A	N/A
89007	N/A	N/A	N/A	N/A	0%	N/A	N/A	N/A	N/A	89117	10	\$594,839	2,498	\$241.20	15%	N/A	N/A	N/A	N/A
89011	22	\$563,579	2,368	\$241.69	-13%	N/A	N/A	N/A	N/A	89118	5	\$609,400	2,906	\$212.39	25%	N/A	N/A	N/A	N/A
89012	5	\$572,200	2,451	\$236.99	3%	N/A	N/A	1	\$575,000	89119	1	\$587,000	2,323	\$252.69	100%	N/A	N/A	N/A	N/A
89014	8	\$579,188	2,495	\$239.84	3%	N/A	N/A	N/A	N/A	89120	2	\$585,000	2,286	\$266.21	53%	N/A	N/A	N/A	N/A
89015	10	\$590,871	2,560	\$236.76	10%	N/A	N/A	1	\$505,000	89121	3	\$544,333	2,425	\$227.29	0%	N/A	N/A	N/A	N/A
89018	N/A	N/A	N/A	N/A	0%	N/A	N/A	N/A	N/A	89122	N/A	N/A	N/A	N/A	N/A	N/A	N/A	N/A	N/A
89019	N/A	N/A	N/A	N/A	0%	N/A	N/A	N/A	N/A	89123	9	\$559,778	2,394	\$237.43	-8%	N/A	N/A	N/A	N/A
89021	N/A	N/A	N/A	N/A	0%	N/A	N/A	N/A	N/A	89124	N/A	N/A	N/A	N/A	0%	N/A	N/A	N/A	N/A
89025	N/A	N/A	N/A	N/A	0%	N/A	N/A	N/A	N/A	89128	7	\$548,143	2,310	\$238.54	11%	N/A	N/A	N/A	N/A
89027	1	\$625,000	2,052	\$304.58	12%	N/A	N/A	N/A	N/A	89129	7	\$536,111	2,230	\$243.63	12%	N/A	N/A	N/A	N/A
89029	N/A	N/A	N/A	N/A	0%	N/A	N/A	N/A	N/A	89130	6	\$598,637	2,992	\$205.21	0%	N/A	N/A	N/A	N/A
89030	N/A	N/A	N/A	N/A	0%	N/A	N/A	N/A	N/A	89131	10	\$583,080	2,735	\$218.74	-2%	N/A	N/A	N/A	N/A
89031	10	\$562,190	2,373	\$243.15	17%	N/A	N/A	N/A	N/A	89134	7	\$584,678	2,024	\$296.40	0%	N/A	N/A	N/A	N/A
89032	N/A	N/A	N/A	N/A	N/A	N/A	N/A	N/A	N/A	89135	20	\$580,449	2,237	\$273.40	5%	N/A	N/A	N/A	N/A
89034	1	\$595,000	1,867	\$318.69	8%	N/A	N/A	N/A	N/A	89138	13	\$589,040	1,867	\$321.20	-1%	N/A	N/A	N/A	N/A
89039	N/A	N/A	N/A	N/A	0%	N/A	N/A	N/A	N/A	89139	12	\$592,306	2,819	\$213.75	9%	N/A	N/A	1	\$685,000
89040	N/A	N/A	N/A	N/A	N/A	N/A	N/A	N/A	N/A	89141	15	\$562,244	2,666	\$221.84	-2%	N/A	N/A	1	\$575,000
89044	8	\$588,625	2,467	\$243.70	1%	N/A	N/A	N/A	N/A	89142	1	\$690,000	3,457	\$199.60	13%	N/A	N/A	N/A	N/A
89046	N/A	N/A	N/A	N/A	0%	N/A	N/A	N/A	N/A	89143	3	\$576,321	2,446	\$244.56	14%	N/A	N/A	N/A	N/A
89052	18	\$595,340	2,307	\$262.81	-7%	N/A	N/A	N/A	N/A	89144	2	\$526,750	1,834	\$288.37	33%	N/A	N/A	N/A	N/A
89054	N/A	N/A	N/A	N/A	0%	N/A	N/A	N/A	N/A	89145	1	\$530,000	2,674	\$198.20	-27%	N/A	N/A	N/A	N/A
89074	7	\$618,571	2,711	\$232.40	2%	N/A	N/A	N/A	N/A	89146	4	\$578,912	2,872	\$202.81	-13%	N/A	N/A	N/A	N/A
89081	1	\$525,000	3,520	\$149.15	-29%	N/A	N/A	N/A	N/A	89147	9	\$551,110	2,393	\$237.11	4%	1	\$538,185	N/A	N/A
89084	9	\$572,883	2,899	\$203.18	1%	N/A	N/A	N/A	N/A	89148	13	\$569,292	2,212	\$263.08	2%	N/A	N/A	N/A	N/A
89085	1	\$500,000	2,612	\$191.42	2%	N/A	N/A	N/A	N/A	89149	8	\$592,625	2,718	\$219.66	-11%	N/A	N/A	N/A	N/A
89086	N/A	N/A	N/A	N/A	N/A	N/A	N/A	N/A	N/A	89155	N/A	N/A	N/A	N/A	0%	N/A	N/A	N/A	N/A
89101	N/A	N/A	N/A	N/A	0%	N/A	N/A	N/A	N/A	89156	N/A	N/A	N/A	N/A	0%	N/A	N/A	N/A	N/A
89102	1	\$630,000	2,638	\$238.82	23%	N/A	N/A	N/A	N/A	89158	N/A	N/A	N/A	N/A	0%	N/A	N/A	N/A	N/A
89103	1	\$512,000	2,128	\$240.60	-1%	N/A	N/A	N/A	N/A	89161	N/A	N/A	N/A	N/A	0%	N/A	N/A	N/A	N/A
89104	N/A	N/A	N/A	N/A	N/A	N/A	N/A	N/A	N/A	89166	7	\$568,891	2,360	\$245.52	1%	N/A	N/A	N/A	N/A
89106	N/A	N/A	N/A	N/A	N/A	N/A	N/A	N/A	N/A	89169	N/A	N/A	N/A	N/A	0%	N/A	N/A	N/A	N/A
89107	N/A	N/A	N/A	N/A	0%	N/A	N/A	N/A	N/A	89178	7	\$567,071	2,598	\$222.09	3%	N/A	N/A	1	\$525,000
89108	5	\$573,400	2,233	\$271.36	16%	N/A	N/A	1	\$600,000	89179	3	\$536,000	2,415	\$225.42	-2%	N/A	N/A	N/A	N/A
89109	2	\$582,500	1,964	\$305.34	0%	N/A	N/A	N/A	N/A	89183	3	\$626,667	3,176	\$197.53	-9%	1	\$507,970	N/A	N/A
	,							'		Totals	319	\$576,260	2,456	\$242.94	-7%	2	\$523,078	6	\$577,500



\$700K to \$999K SFR Activity 2024 VS 2023



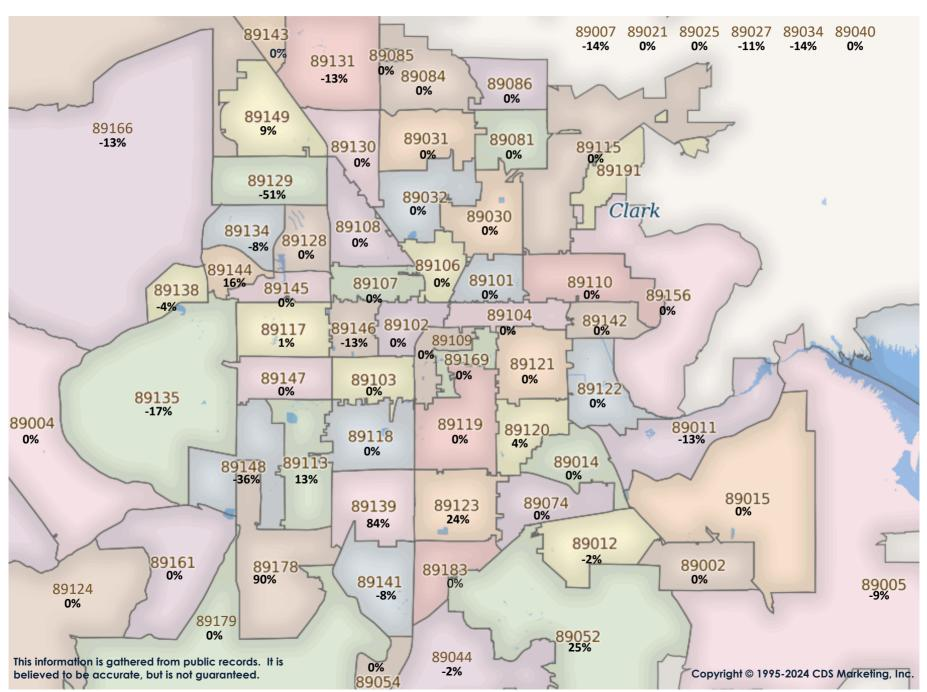


\$700K to \$999K SFR Activity 2024 VS 2023

<u>Zip</u> Code	<u>Full</u> Sales	Avg Price	Avg Sqft	Avg \$Sqft	YOY Diff	<u>TD</u> Sales	<u>TD</u> Avg Price	REO Sales	<u>REO</u> <u>Avg Price</u>	<u>Zip</u> Code	<u>Full</u> Sales	Avg Price	Avg Sqft	<u>Avg</u> \$Sqft	YOY Diff	<u>TD</u> Sales	<u>TD</u> Avg Price	REO Sales	REO Avg Price
89002	1	\$708,000	4,142	\$170.93	-36%	N/A	N/A	N/A	N/A	89110	1	\$700,000	3,722	\$188.07	1%	N/A	N/A	N/A	N/A
89004	N/A	N/A	N/A	N/A	0%	N/A	N/A	N/A	N/A	89113	4	\$808,125	3,186	\$262.74	15%	N/A	N/A	N/A	N/A
89005	1	\$763,379	3,148	\$242.50	-9%	N/A	N/A	N/A	N/A	89115	N/A	N/A	N/A	N/A	0%	N/A	N/A	N/A	N/A
89007	N/A	N/A	N/A	N/A	0%	N/A	N/A	N/A	N/A	89117	8	\$871,813	3,276	\$271.56	-2%	N/A	N/A	N/A	N/A
89011	6	\$741,389	2,370	\$315.18	0%	N/A	N/A	N/A	N/A	89118	N/A	N/A	N/A	N/A	0%	N/A	N/A	N/A	N/A
89012	2	\$880,000	3,713	\$236.41	2%	N/A	N/A	N/A	N/A	89119	N/A	N/A	N/A	N/A	0%	N/A	N/A	N/A	N/A
89014	N/A	N/A	N/A	N/A	0%	N/A	N/A	N/A	N/A	89120	1	\$860,000	4,432	\$194.04	4%	N/A	N/A	N/A	N/A
89015	4	\$720,473	3,368	\$213.86	-3%	N/A	N/A	N/A	N/A	89121	N/A	N/A	N/A	N/A	0%	N/A	N/A	N/A	N/A
89018	N/A	N/A	N/A	N/A	0%	N/A	N/A	N/A	N/A	89122	N/A	N/A	N/A	N/A	0%	N/A	N/A	N/A	N/A
89019	N/A	N/A	N/A	N/A	0%	N/A	N/A	N/A	N/A	89123	1	\$750,000	2,961	\$253.29	12%	N/A	N/A	N/A	N/A
89021	N/A	N/A	N/A	N/A	0%	N/A	N/A	N/A	N/A	89124	N/A	N/A	N/A	N/A	0%	N/A	N/A	N/A	N/A
89025	N/A	N/A	N/A	N/A	0%	N/A	N/A	N/A	N/A	89128	6	\$775,333	3,006	\$259.73	0%	N/A	N/A	N/A	N/A
89027	2	\$900,000	2,721	\$330.83	-11%	N/A	N/A	N/A	N/A	89129	4	\$826,250	3,636	\$227.15	-35%	N/A	N/A	N/A	N/A
89029	N/A	N/A	N/A	N/A	0%	N/A	N/A	N/A	N/A	89130	2	\$725,000	2,288	\$364.01	80%	N/A	N/A	N/A	N/A
89030	N/A	N/A	N/A	N/A	0%	N/A	N/A	N/A	N/A	89131	9	\$832,222	3,633	\$229.96	-13%	N/A	N/A	N/A	N/A
89031	N/A	N/A	N/A	N/A	0%	N/A	N/A	N/A	N/A	89134	6	\$824,167	2,892	\$289.44	-8%	N/A	N/A	N/A	N/A
89032	N/A	N/A	N/A	N/A	0%	N/A	N/A	N/A	N/A	89135	4	\$745,250	2,610	\$292.84	-10%	N/A	N/A	N/A	N/A
89034	1	\$750,000	2,331	\$321.75	-4%	N/A	N/A	N/A	N/A	89138	10	\$856,050	2,596	\$336.38	-4%	N/A	N/A	N/A	N/A
89039	N/A	N/A	N/A	N/A	0%	N/A	N/A	N/A	N/A	89139	2	\$865,000	2,274	\$381.00	92%	N/A	N/A	N/A	N/A
89040	N/A	N/A	N/A	N/A	0%	N/A	N/A	N/A	N/A	89141	5	\$857,476	4,086	\$213.36	-12%	1	\$940,894	1	\$770,000
89044	6	\$814,167	2,803	\$298.54	1%	N/A	N/A	N/A	N/A	89142	N/A	N/A	N/A	N/A	0%	N/A	N/A	N/A	N/A
89046	N/A	N/A	N/A	N/A	0%	N/A	N/A	N/A	N/A	89143	1	\$851,990	3,332	\$255.70	0%	N/A	N/A	N/A	N/A
89052	22	\$845,882	2,810	\$309.61	15%	N/A	N/A	N/A	N/A	89144	1	\$885,000	2,973	\$297.68	19%	N/A	N/A	N/A	N/A
89054	N/A	N/A	N/A	N/A	0%	N/A	N/A	N/A	N/A	89145	N/A	N/A	N/A	N/A	0%	N/A	N/A	N/A	N/A
89074	2	\$830,000	3,559	\$233.53	0%	1	\$704,133	1	\$744,900	89146	1	\$770,000	2,861	\$269.14	-13%	N/A	N/A	N/A	N/A
89081	N/A	N/A	N/A	N/A	0%	N/A	N/A	N/A	N/A	89147	1	\$830,000	4,194	\$197.90	-16%	N/A	N/A	N/A	N/A
89084	N/A	N/A	N/A	N/A	0%	N/A	N/A	N/A	N/A	89148	6	\$778,785	2,725	\$307.77	-16%	N/A	N/A	N/A	N/A
89085	N/A	N/A	N/A	N/A	0%	N/A	N/A	N/A	N/A	89149	6	\$799,833	2,916	\$283.35	13%	N/A	N/A	N/A	N/A
89086	N/A	N/A	N/A	N/A	0%	N/A	N/A	N/A	N/A	89155	N/A	N/A	N/A	N/A	0%	N/A	N/A	N/A	N/A
89101	N/A	N/A	N/A	N/A	0%	N/A	N/A	N/A	N/A	89156	N/A	N/A	N/A	N/A	0%	N/A	N/A	N/A	N/A
89102	2	\$854,750	2,710	\$314.98	0%	N/A	N/A	N/A	N/A	89158	N/A	N/A	N/A	N/A	0%	N/A	N/A	N/A	N/A
89103	N/A	N/A	N/A	N/A	0%	N/A	N/A	N/A	N/A	89161	N/A	N/A	N/A	N/A	0%	N/A	N/A	N/A	N/A
89104	N/A	N/A	N/A	N/A	0%	N/A	N/A	N/A	N/A	89166	6	\$719,998	3,056	\$239.12	-7%	N/A	N/A	N/A	N/A
89106	N/A	N/A	N/A	N/A	0%	N/A	N/A	N/A	N/A	89169	N/A	N/A	N/A	N/A	0%	N/A	N/A	N/A	N/A
89107	3	\$872,667	3,345	\$261.10	0%	N/A	N/A	N/A	N/A	89178	1	\$775,000	1,752	\$442.35	90%	N/A	N/A	N/A	N/A
89108	N/A	N/A	N/A	N/A	0%	N/A	N/A	N/A	N/A	89179	N/A	N/A	N/A	N/A	0%	N/A	N/A	N/A	N/A
89109	1	\$760,000	2,529	\$300.51	0%	N/A	N/A	N/A	N/A	89183	N/A	N/A	N/A	N/A	0%	N/A	N/A	N/A	N/A
							<u> </u>			Totals	139	\$814,209	3,021	\$281.07	-36%	2	\$822,514	2	\$757,450



\$750K to \$999K SFR Activity 2024 VS 2023



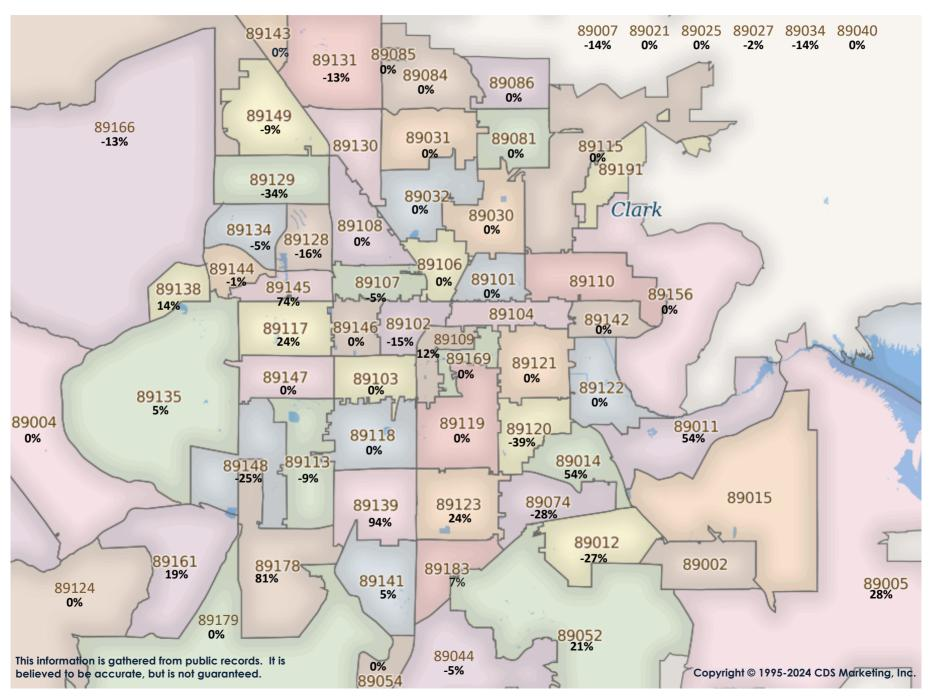


\$750K to \$999K SFR Activity 2024 VS 2023

<u>Zip</u> Code	<u>Full</u> Sales	<u>Avg</u> <u>Price</u>	<u>Avg</u> Sqft	<u>Avg</u> \$Sqft	YOY Diff	<u>TD</u> Sales	<u>TD</u> Avg Price	REO Sales	<u>REO</u> Avg Price	<u>Zip</u> Code	<u>Full</u> <u>Sales</u>	<u>Avg</u> <u>Price</u>	Avg Sqft	Avg \$Sqft	YOY Diff	<u>TD</u> Sales	<u>TD</u> Avg Price	REO Sales	REO Avg Price
89002	N/A	N/A	N/A	N/A	0%	N/A	N/A	N/A	N/A	89110	N/A	N/A	N/A	N/A	0%	N/A	N/A	N/A	N/A
89004	N/A	N/A	N/A	N/A	0%	N/A	N/A	N/A	N/A	89113	4	\$808,125	3,186	\$262.74	13%	N/A	N/A	N/A	N/A
89005	1	\$763,379	3,148	\$242.50	-9%	N/A	N/A	N/A	N/A	89115	N/A	N/A	N/A	N/A	0%	N/A	N/A	N/A	N/A
89007	N/A	N/A	N/A	N/A	0%	N/A	N/A	N/A	N/A	89117	7	\$891,357	3,275	\$278.35	1%	N/A	N/A	N/A	N/A
89011	2	\$802,500	2,716	\$296.68	-13%	N/A	N/A	N/A	N/A	89118	N/A	N/A	N/A	N/A	0%	N/A	N/A	N/A	N/A
89012	2	\$880,000	3,713	\$236.41	-2%	N/A	N/A	N/A	N/A	89119	N/A	N/A	N/A	N/A	0%	N/A	N/A	N/A	N/A
89014	N/A	N/A	N/A	N/A	0%	N/A	N/A	N/A	N/A	89120	1	\$860,000	4,432	\$194.04	4%	N/A	N/A	N/A	N/A
89015	N/A	N/A	N/A	N/A	0%	N/A	N/A	N/A	N/A	89121	N/A	N/A	N/A	N/A	0%	N/A	N/A	N/A	N/A
89018	N/A	N/A	N/A	N/A	0%	N/A	N/A	N/A	N/A	89122	N/A	N/A	N/A	N/A	0%	N/A	N/A	N/A	N/A
89019	N/A	N/A	N/A	N/A	0%	N/A	N/A	N/A	N/A	89123	1	\$750,000	2,961	\$253.29	24%	N/A	N/A	N/A	N/A
89021	N/A	N/A	N/A	N/A	0%	N/A	N/A	N/A	N/A	89124	N/A	N/A	N/A	N/A	0%	N/A	N/A	N/A	N/A
89025	N/A	N/A	N/A	N/A	0%	N/A	N/A	N/A	N/A	89128	5	\$785,000	2,997	\$263.99	0%	N/A	N/A	N/A	N/A
89027	2	\$900,000	2,721	\$330.83	-11%	N/A	N/A	N/A	N/A	89129	3	\$861,667	3,719	\$232.00	-51%	N/A	N/A	N/A	N/A
89029	N/A	N/A	N/A	N/A	0%	N/A	N/A	N/A	N/A	89130	N/A	N/A	N/A	N/A	0%	N/A	N/A	N/A	N/A
89030	N/A	N/A	N/A	N/A	0%	N/A	N/A	N/A	N/A	89131	8	\$847,500	3,700	\$230.05	-13%	N/A	N/A	N/A	N/A
89031	N/A	N/A	N/A	N/A	0%	N/A	N/A	N/A	N/A	89134	5	\$840,000	2,955	\$289.51	-8%	N/A	N/A	N/A	N/A
89032	N/A	N/A	N/A	N/A	0%	N/A	N/A	N/A	N/A	89135	3	\$755,333	2,780	\$276.96	-17%	N/A	N/A	N/A	N/A
89034	1	\$750,000	2,331	\$321.75	-14%	N/A	N/A	N/A	N/A	89138	7	\$915,071	2,751	\$338.63	-4%	N/A	N/A	N/A	N/A
89039	N/A	N/A	N/A	N/A	0%	N/A	N/A	N/A	N/A	89139	2	\$865,000	2,274	\$381.00	84%	N/A	N/A	N/A	N/A
89040	N/A	N/A	N/A	N/A	0%	N/A	N/A	N/A	N/A	89141	4	\$890,596	4,019	\$225.08	-8%	1	\$940,894	1	\$770,000
89044	6	\$814,167	2,803	\$298.54	-2%	N/A	N/A	N/A	N/A	89142	N/A	N/A	N/A	N/A	0%	N/A	N/A	N/A	N/A
89046	N/A	N/A	N/A	N/A	0%	N/A	N/A	N/A	N/A	89143	1	\$851,990	3,332	\$255.70	0%	N/A	N/A	N/A	N/A
89052	17	\$880,265	2,820	\$321.08	25%	N/A	N/A	N/A	N/A	89144	1	\$885,000	2,973	\$297.68	16%	N/A	N/A	N/A	N/A
89054	N/A	N/A	N/A	N/A	0%	N/A	N/A	N/A	N/A	89145	N/A	N/A	N/A	N/A	0%	N/A	N/A	N/A	N/A
89074	2	\$830,000	3,559	\$233.53	0%	N/A	N/A	N/A	N/A	89146	1	\$770,000	2,861	\$269.14	-13%	N/A	N/A	N/A	N/A
89081	N/A	N/A	N/A	N/A	0%	N/A	N/A	N/A	N/A	89147	1	\$830,000	4,194	\$197.90	0%	N/A	N/A	N/A	N/A
89084	N/A	N/A	N/A	N/A	0%	N/A	N/A	N/A	N/A	89148	4	\$805,000	2,982	\$295.68	-36%	N/A	N/A	N/A	N/A
89085	N/A	N/A	N/A	N/A	0%	N/A	N/A	N/A	N/A	89149	5	\$818,800	3,074	\$273.79	9%	N/A	N/A	N/A	N/A
89086	N/A	N/A	N/A	N/A	0%	N/A	N/A	N/A	N/A	89155	N/A	N/A	N/A	N/A	0%	N/A	N/A	N/A	N/A
89101	N/A	N/A	N/A	N/A	0%	N/A	N/A	N/A	N/A	89156	N/A	N/A	N/A	N/A	0%	N/A	N/A	N/A	N/A
89102	2	\$854,750	2,710	\$314.98	0%	N/A	N/A	N/A	N/A	89158	N/A	N/A	N/A	N/A	0%	N/A	N/A	N/A	N/A
89103	N/A	N/A	N/A	N/A	0%	N/A	N/A	N/A	N/A	89161	N/A	N/A	N/A	N/A	0%	N/A	N/A	N/A	N/A
89104	N/A	N/A	N/A	N/A	0%	N/A	N/A	N/A	N/A	89166	1	\$774,990	3,188	\$243.10	-13%	N/A	N/A	N/A	N/A
89106	N/A	N/A	N/A	N/A	0%	N/A	N/A	N/A	N/A	89169	N/A	N/A	N/A	N/A	0%	N/A	N/A	N/A	N/A
89107	3	\$872,667	3,345	\$261.10	0%	N/A	N/A	N/A	N/A	89178	1	\$775,000	1,752	\$442.35	90%	N/A	N/A	N/A	N/A
89108	N/A	N/A	N/A	N/A	0%	N/A	N/A	N/A	N/A	89179	N/A	N/A	N/A	N/A	0%	N/A	N/A	N/A	N/A
89109	1	\$760,000	2,529	\$300.51	0%	N/A	N/A	N/A	N/A	89183	N/A	N/A	N/A	N/A	0%	N/A	N/A	N/A	N/A
										Totals	104	\$846,272	3,087	\$284.56	-9%	1	\$940,894	1	\$770,000



\$750K Plus SFR Activity 2024 VS 2023



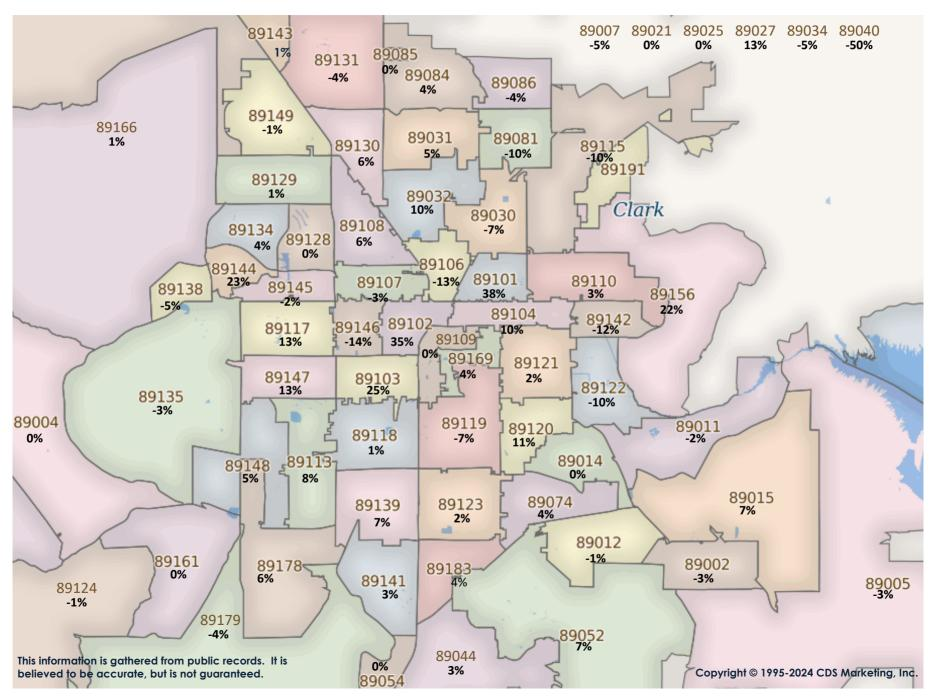


\$750K Plus SFR Activity 2024 VS 2023

<u>Zip</u> Code	<u>Full</u> Sales	Avg Price	<u>Avg</u> <u>Sqft</u>	Avg SSqft	YOY Diff	<u>TD</u> Sales	<u>TD</u> Avg Price	REO Sales	<u>REO</u> Avg Price	<u>Zip</u> Code	<u>Full</u> <u>Sales</u>	Avg Price	<u>Avg</u> <u>Sqft</u>	Avg \$Sqft	YOY Diff	<u>TD</u> Sales	<u>TD</u> Avg Price	REO Sales	<u>REO</u> Avg Price
89002	N/A	N/A	N/A	N/A	N/A	N/A	N/A	N/A	N/A	89110	N/A	N/A	N/A	N/A	N/A	N/A	N/A	N/A	N/A
89004	N/A	N/A	N/A	N/A	0%	N/A	N/A	N/A	N/A	89113	7	\$1,347,500	4,723	\$277.77	-9%	N/A	N/A	N/A	N/A
89005	2	\$1,494,190	4,116	\$340.07	28%	N/A	N/A	N/A	N/A	89115	N/A	N/A	N/A	N/A	0%	N/A	N/A	N/A	N/A
89007	N/A	N/A	N/A	N/A	0%	N/A	N/A	N/A	N/A	89117	13	\$1,276,038	3,679	\$340.43	24%	N/A	N/A	N/A	N/A
89011	9	\$1,766,719	3,385	\$492.17	54%	N/A	N/A	N/A	N/A	89118	1	\$4,500,000	5,123	\$878.39	0%	N/A	N/A	N/A	N/A
89012	8	\$2,467,500	4,837	\$453.32	-27%	N/A	N/A	N/A	N/A	89119	N/A	N/A	N/A	N/A	0%	N/A	N/A	N/A	N/A
89014	1	\$1,200,000	3,431	\$349.75	54%	N/A	N/A	N/A	N/A	89120	1	\$860,000	4,432	\$194.04	-39%	N/A	N/A	N/A	N/A
89015	N/A	N/A	N/A	N/A	N/A	N/A	N/A	N/A	N/A	89121	N/A	N/A	N/A	N/A	0%	N/A	N/A	N/A	N/A
89018	N/A	N/A	N/A	N/A	0%	N/A	N/A	N/A	N/A	89122	N/A	N/A	N/A	N/A	0%	N/A	N/A	N/A	N/A
89019	N/A	N/A	N/A	N/A	0%	N/A	N/A	N/A	N/A	89123	1	\$750,000	2,961	\$253.29	24%	N/A	N/A	N/A	N/A
89021	N/A	N/A	N/A	N/A	0%	N/A	N/A	N/A	N/A	89124	N/A	N/A	N/A	N/A	0%	N/A	N/A	N/A	N/A
89025	N/A	N/A	N/A	N/A	0%	N/A	N/A	N/A	N/A	89128	7	\$1,030,714	3,282	\$303.40	-16%	N/A	N/A	N/A	N/A
89027	3	\$1,163,333	3,115	\$364.85	-2%	N/A	N/A	N/A	N/A	89129	5	\$1,201,000	4,013	\$292.31	-34%	N/A	N/A	N/A	N/A
89029	N/A	N/A	N/A	N/A	N/A	N/A	N/A	N/A	N/A	89130	N/A	N/A	N/A	N/A	N/A	N/A	N/A	N/A	N/A
89030	N/A	N/A	N/A	N/A	0%	N/A	N/A	N/A	N/A	89131	10	\$888,000	3,893	\$229.71	-13%	1	\$1,210,000	N/A	N/A
89031	N/A	N/A	N/A	N/A	0%	N/A	N/A	N/A	N/A	89134	8	\$1,225,000	3,706	\$323.28	-5%	N/A	N/A	N/A	N/A
89032	N/A	N/A	N/A	N/A	0%	N/A	N/A	N/A	N/A	89135	16	\$2,327,875	4,120	\$524.43	5%	N/A	N/A	N/A	N/A
89034	1	\$750,000	2,331	\$321.75	-14%	N/A	N/A	N/A	N/A	89138	21	\$1,365,015	3,149	\$432.03	14%	N/A	N/A	N/A	N/A
89039	N/A	N/A	N/A	N/A	0%	N/A	N/A	N/A	N/A	89139	3	\$990,383	2,449	\$401.76	94%	N/A	N/A	N/A	N/A
89040	N/A	N/A	N/A	N/A	0%	N/A	N/A	N/A	N/A	89141	8	\$2,035,298	4,753	\$372.71	5%	1	\$940,894	1	\$770,000
89044	7	\$852,143	3,058	\$289.50	-5%	N/A	N/A	N/A	N/A	89142	N/A	N/A	N/A	N/A	0%	N/A	N/A	N/A	N/A
89046	N/A	N/A	N/A	N/A	0%	N/A	N/A	N/A	N/A	89143	1	\$851,990	3,332	\$255.70	0%	N/A	N/A	N/A	N/A
89052	25	\$1,350,300	3,582	\$357.30	21%	N/A	N/A	N/A	N/A	89144	6	\$1,222,500	3,238	\$372.77	-1%	N/A	N/A	N/A	N/A
89054	N/A	N/A	N/A	N/A	0%	N/A	N/A	N/A	N/A	89145	1	\$2,225,000	4,758	\$467.63	74%	N/A	N/A	N/A	N/A
89074	3	\$953,333	4,026	\$236.33	-28%	N/A	N/A	N/A	N/A	89146	2	\$955,000	3,078	\$307.61	0%	N/A	N/A	N/A	N/A
89081	N/A	N/A	N/A	N/A	0%	N/A	N/A	N/A	N/A	89147	2	\$915,000	4,272	\$213.92	0%	N/A	N/A	N/A	N/A
89084	N/A	N/A	N/A	N/A	0%	N/A	N/A	N/A	N/A	89148	4	\$805,000	2,982	\$295.68	-25%	N/A	N/A	N/A	N/A
89085	N/A	N/A	N/A	N/A	0%	N/A	N/A	N/A	N/A	89149	8	\$1,001,375	3,676	\$276.93	-9%	N/A	N/A	N/A	N/A
89086	N/A	N/A	N/A	N/A	0%	N/A	N/A	N/A	N/A	89155	N/A	N/A	N/A	N/A	0%	N/A	N/A	N/A	N/A
89101	1	\$1,100,000	1,203	\$914.38	0%	N/A	N/A	N/A	N/A	89156	N/A	N/A	N/A	N/A	0%	N/A	N/A	N/A	N/A
89102	2	\$854,750	2,710	\$314.98	-15%	N/A	N/A	N/A	N/A	89158	N/A	N/A	N/A	N/A	0%	N/A	N/A	N/A	N/A
89103	N/A	N/A	N/A	N/A	0%	N/A	N/A	N/A	N/A	89161	1	\$1,478,000	3,102	\$476.47	19%	N/A	N/A	N/A	N/A
89104	N/A	N/A	N/A	N/A	N/A	N/A	N/A	N/A	N/A	89166	1	\$774,990	3,188	\$243.10	-13%	N/A	N/A	N/A	N/A
89106	N/A	N/A	N/A	N/A	0%	N/A	N/A	N/A	N/A	89169	N/A	N/A	N/A	N/A	0%	N/A	N/A	N/A	N/A
89107	3	\$872,667	3,345	\$261.10	-5%	N/A	N/A	N/A	N/A	89178	1	\$775,000	1,752	\$442.35	81%	N/A	N/A	N/A	N/A
89108	N/A	N/A	N/A	N/A	0%	N/A	N/A	N/A	N/A	89179	N/A	N/A	N/A	N/A	0%	N/A	N/A	N/A	N/A
89109	1	\$760,000	2,529	\$300.51	12%	N/A	N/A	N/A	N/A	89183	2	\$1,242,500	4,424	\$338.41	7%	N/A	N/A	N/A	N/A
										Totals	196	\$1,392,503	3,661	\$366.60	28%	2	\$1,075,447	1	\$770,000



\$999K or Less SFR Activity 2024 VS 2023



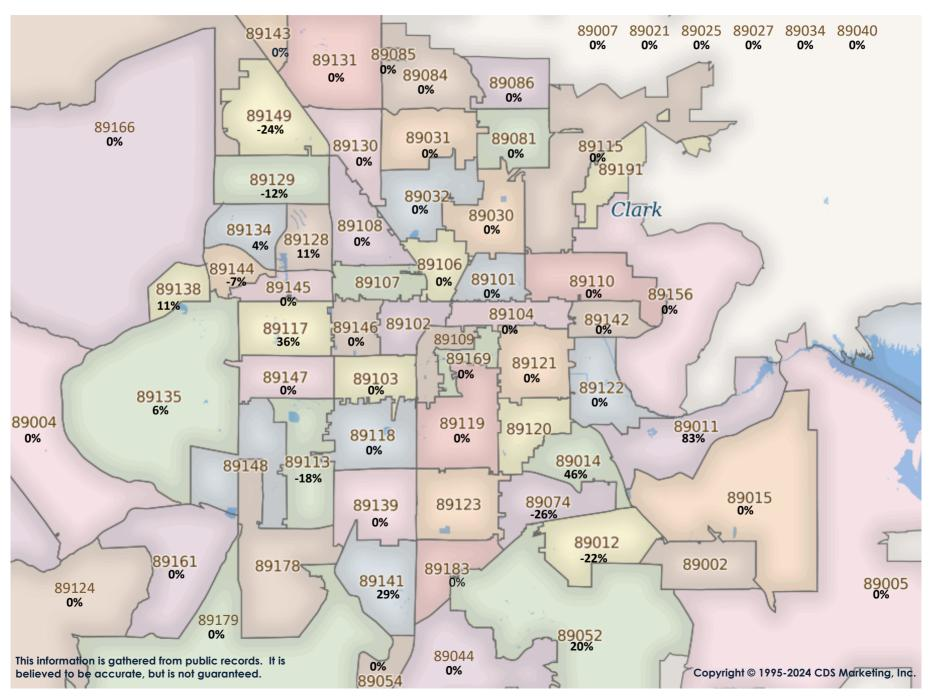


\$999K or Less SFR Activity 2024 VS 2023

<u>Zip</u> Code	<u>Full</u> Sales	Avg Price	Avg Sqft	<u>Avg</u> \$Sqft	YOY Diff	<u>TD</u> Sales	<u>TD</u> Avg Price	REO Sales	REO Avg Price	<u>Zip</u> Code	<u>Full</u> Sales	Avg Price	Avg Sqft	<u>Avg</u> \$Sqft	YOY Diff	<u>TD</u> Sales	<u>TD</u> Avg Price	<u>REO</u> <u>Sales</u>	REO Avg Price
89002	26	\$439,123	2,009	\$225.58	-3%	1	\$383,429	1	\$405,000	89110	29	\$349,830	1,585	\$223.46	3%	N/A	N/A	N/A	N/A
89004	N/A	N/A	N/A	N/A	0%	N/A	N/A	N/A	N/A	89113	27	\$541,808	2,238	\$247.47	8%	N/A	N/A	N/A	N/A
89005	10	\$502,588	1,861	\$281.94	-3%	N/A	N/A	N/A	N/A	89115	17	\$309,129	1,555	\$198.70	-10%	1	\$310,288	N/A	N/A
89007	1	\$469,000	1,616	\$290.22	27%	N/A	N/A	N/A	N/A	89117	36	\$577,580	2,360	\$247.37	13%	N/A	N/A	N/A	N/A
89011	54	\$507,520	2,030	\$253.08	-2%	2	\$272,550	N/A	N/A	89118	12	\$478,032	2,208	\$223.95	1%	N/A	N/A	N/A	N/A
89012	18	\$505,331	2,138	\$248.23	-1%	N/A	N/A	1	\$575,000	89119	7	\$368,693	2,055	\$183.68	-7%	1	\$260,500	N/A	N/A
89014	20	\$487,251	2,115	\$242.95	0%	1	\$370,136	N/A	N/A	89120	18	\$425,483	2,151	\$206.88	11%	2	\$300,000	N/A	N/A
89015	44	\$467,327	2,003	\$247.78	7%	1	\$199,000	2	\$445,000	89121	34	\$366,338	1,726	\$217.25	2%	1	\$50,024	N/A	N/A
89018	1	\$385,000	2,022	\$190.41	14%	N/A	N/A	N/A	N/A	89122	26	\$339,603	1,612	\$211.32	-10%	N/A	N/A	2	\$387,500
89019	N/A	N/A	N/A	N/A	0%	N/A	N/A	N/A	N/A	89123	33	\$425,798	1,856	\$242.97	2%	1	\$407,100	2	\$422,500
89021	2	\$119,750	1,802	\$67.29	0%	N/A	N/A	N/A	N/A	89124	1	\$162,000	532	\$304.51	-1%	N/A	N/A	N/A	N/A
89025	N/A	N/A	N/A	N/A	0%	N/A	N/A	N/A	N/A	89128	31	\$499,581	2,113	\$236.77	0%	N/A	N/A	N/A	N/A
89027	7	\$556,429	1,907	\$285.91	13%	N/A	N/A	N/A	N/A	89129	36	\$474,370	2,053	\$237.08	1%	1	\$486,000	N/A	N/A
89029	3	\$296,667	1,542	\$191.81	-22%	N/A	N/A	N/A	N/A	89130	32	\$458,496	2,053	\$236.48	6%	N/A	N/A	N/A	N/A
89030	28	\$270,149	1,244	\$223.28	-7%	2	\$196,639	N/A	N/A	89131	43	\$542,100	2,464	\$222.83	-4%	N/A	N/A	1	\$400,000
89031	67	\$415,201	1,845	\$230.87	5%	N/A	N/A	1	\$315,100	89134	29	\$546,292	1,925	\$288.75	4%	N/A	N/A	1	\$450,000
89032	23	\$381,743	1,640	\$242.50	10%	1	\$271,000	3	\$400,000	89135	31	\$565,644	2,130	\$274.13	-3%	N/A	N/A	N/A	N/A
89034	12	\$439,673	1,594	\$273.41	-5%	N/A	N/A	N/A	N/A	89138	25	\$681,822	2,130	\$324.00	-5%	N/A	N/A	N/A	N/A
89039	N/A	N/A	N/A	N/A	0%	N/A	N/A	N/A	N/A	89139	39	\$486,819	2,112	\$235.52	7%	1	\$357,241	1	\$685,000
89040	2	\$105,000	1,018	\$107.55	-50%	N/A	N/A	N/A	N/A	89141	47	\$528,429	2,375	\$231.24	3%	2	\$695,447	2	\$672,500
89044	22	\$595,270	2,283	\$265.74	3%	N/A	N/A	N/A	N/A	89142	17	\$326,071	1,767	\$188.13	-12%	N/A	N/A	3	\$391,667
89046	N/A	N/A	N/A	N/A	0%	N/A	N/A	N/A	N/A	89143	13	\$474,574	2,137	\$231.41	1%	N/A	N/A	N/A	N/A
89052	55	\$642,840	2,251	\$290.93	7%	N/A	N/A	N/A	N/A	89144	9	\$500,778	1,635	\$314.49	23%	N/A	N/A	N/A	N/A
89054	N/A	N/A	N/A	N/A	0%	N/A	N/A	N/A	N/A	89145	22	\$374,245	1,606	\$239.10	-2%	2	\$262,600	N/A	N/A
89074	23	\$507,022	2,088	\$252.06	4%	1	\$704,133	1	\$744,900	89146	10	\$516,065	2,399	\$217.53	-14%	N/A	N/A	N/A	N/A
89081	34	\$404,508	2,157	\$193.09	-10%	N/A	N/A	1	\$400,000	89147	29	\$458,738	1,943	\$248.84	13%	2	\$442,143	2	\$480,000
89084	33	\$457,156	2,174	\$220.26	4%	N/A	N/A	2	\$384,050	89148	41	\$519,327	2,058	\$257.84	5%	1	\$451,742	N/A	N/A
89085	3	\$430,000	2,258	\$190.04	0%	N/A	N/A	N/A	N/A	89149	38	\$490,374	2,099	\$237.15	-1%	N/A	N/A	N/A	N/A
89086	11	\$391,876	1,773	\$224.03	-4%	N/A	N/A	N/A	N/A	89155	N/A	N/A	N/A	N/A	0%	N/A	N/A	N/A	N/A
89101	14	\$280,082	1,255	\$227.06	38%	N/A	N/A	1	\$295,000	89156	22	\$338,199	1,487	\$238.97	22%	N/A	N/A	N/A	N/A
89102	13	\$449,577	1,701	\$269.16	35%	N/A	N/A	N/A	N/A	89158	N/A	N/A	N/A	N/A	0%	N/A	N/A	N/A	N/A
89103	8	\$438,875	1,633	\$273.28	25%	N/A	N/A	N/A	N/A	89161	N/A	N/A	N/A	N/A	0%	N/A	N/A	N/A	N/A
89104	18	\$343,333	1,342	\$260.97	10%	1	\$292,500	1	\$335,500	89166	55	\$483,352	2,105	\$232.78	1%	N/A	N/A	N/A	N/A
89106	7	\$271,448	1,453	\$191.35	-13%	1	\$286,000	N/A	N/A	89169	5	\$346,783	1,490	\$244.27	4%	N/A	N/A	N/A	N/A
89107	32	\$377,668	1,709	\$222.93	-3%	N/A	N/A	1	\$335,000	89178	32	\$456,097	2,007	\$231.66	6%	1	\$305,690	1	\$525,000
89108	41	\$353,214	1,520	\$235.08	6%	N/A	N/A	1	\$600,000	89179	8	\$452,278	2,161	\$213.53	-4%	N/A	N/A	N/A	N/A
89109	3	\$641,667	2,152	\$303.73	0%	N/A	N/A	N/A	N/A	89183	20	\$433,471	1,840	\$243.24	4%	1	\$507,970	1	\$362,900
										Totals	1,509	\$461,071	1,963	\$240.29	-3%	28	\$356,482	32	\$449,578



\$1M Plus SFR Activity 2024 VS 2023



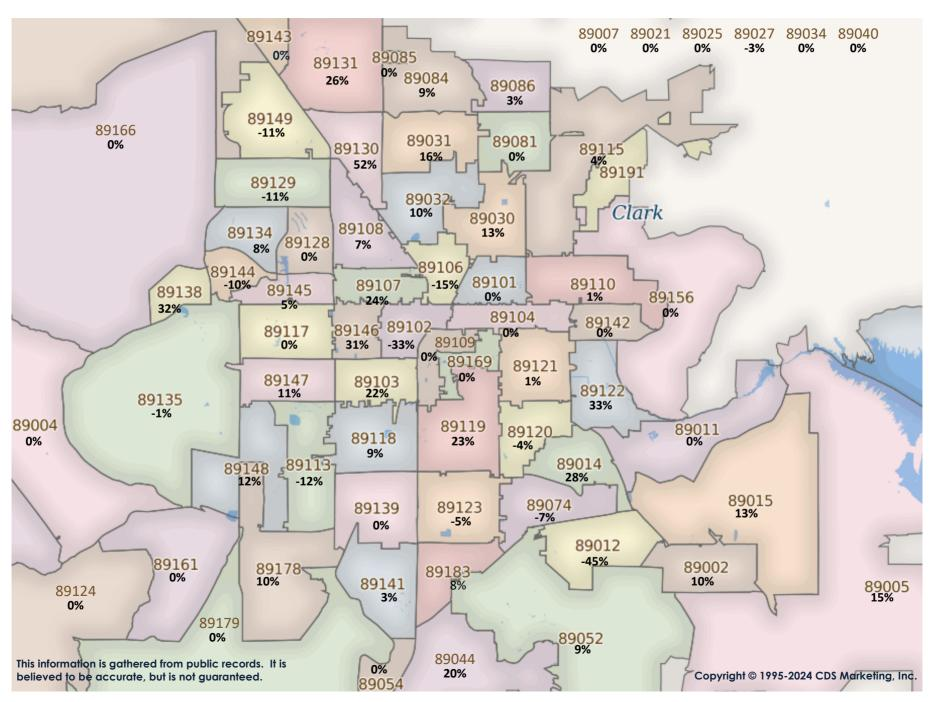


\$1M Plus SFR Activity 2024 VS 2023

<u>Zip</u> Code	<u>Full</u> <u>Sales</u>	Avg Price	Avg Sqft	<u>Avg</u> \$Sqft	YOY Diff	<u>TD</u> Sales	<u>TD</u> Avg Price	REO Sales	REO Avg Price	<u>Zip</u> Code	<u>Full</u> Sales	Avg Price	<u>Avg</u> <u>Sqft</u>	Avg \$Sqft	YOY Diff	<u>TD</u> Sales	<u>TD</u> Avg Price	REO Sales	REO Avg Price
89002	N/A	N/A	N/A	N/A	N/A	N/A	N/A	N/A	N/A	89110	N/A	N/A	N/A	N/A	0%	N/A	N/A	N/A	N/A
89004	N/A	N/A	N/A	N/A	0%	N/A	N/A	N/A	N/A	89113	3	\$2,066,667	6,771	\$297.81	-18%	N/A	N/A	N/A	N/A
89005	1	\$2,225,000	5,084	\$437.65	0%	N/A	N/A	N/A	N/A	89115	N/A	N/A	N/A	N/A	0%	N/A	N/A	N/A	N/A
89007	N/A	N/A	N/A	N/A	0%	N/A	N/A	N/A	N/A	89117	6	\$1,724,833	4,149	\$412.84	36%	N/A	N/A	N/A	N/A
89011	7	\$2,042,211	3,576	\$548.02	83%	N/A	N/A	N/A	N/A	89118	1	\$4,500,000	5,123	\$878.39	0%	N/A	N/A	N/A	N/A
89012	6	\$2,996,667	5,212	\$525.63	-22%	N/A	N/A	N/A	N/A	89119	N/A	N/A	N/A	N/A	0%	N/A	N/A	N/A	N/A
89014	1	\$1,200,000	3,431	\$349.75	46%	N/A	N/A	N/A	N/A	89120	N/A	N/A	N/A	N/A	N/A	N/A	N/A	N/A	N/A
89015	N/A	N/A	N/A	N/A	0%	N/A	N/A	N/A	N/A	89121	N/A	N/A	N/A	N/A	0%	N/A	N/A	N/A	N/A
89018	N/A	N/A	N/A	N/A	0%	N/A	N/A	N/A	N/A	89122	N/A	N/A	N/A	N/A	0%	N/A	N/A	N/A	N/A
89019	N/A	N/A	N/A	N/A	0%	N/A	N/A	N/A	N/A	89123	N/A	N/A	N/A	N/A	N/A	N/A	N/A	N/A	N/A
89021	N/A	N/A	N/A	N/A	0%	N/A	N/A	N/A	N/A	89124	N/A	N/A	N/A	N/A	0%	N/A	N/A	N/A	N/A
89025	N/A	N/A	N/A	N/A	0%	N/A	N/A	N/A	N/A	89128	2	\$1,645,000	3,994	\$401.93	11%	N/A	N/A	N/A	N/A
89027	1	\$1,690,000	3,904	\$432.89	0%	N/A	N/A	N/A	N/A	89129	2	\$1,710,000	4,455	\$382.78	-12%	N/A	N/A	N/A	N/A
89029	N/A	N/A	N/A	N/A	0%	N/A	N/A	N/A	N/A	89130	N/A	N/A	N/A	N/A	0%	N/A	N/A	N/A	N/A
89030	N/A	N/A	N/A	N/A	0%	N/A	N/A	N/A	N/A	89131	2	\$1,050,000	4,665	\$228.36	0%	1	\$1,210,000	N/A	N/A
89031	N/A	N/A	N/A	N/A	0%	N/A	N/A	N/A	N/A	89134	3	\$1,866,667	4,958	\$379.56	4%	N/A	N/A	N/A	N/A
89032	N/A	N/A	N/A	N/A	0%	N/A	N/A	N/A	N/A	89135	13	\$2,690,769	4,430	\$581.54	6%	N/A	N/A	N/A	N/A
89034	N/A	N/A	N/A	N/A	0%	N/A	N/A	N/A	N/A	89138	14	\$1,589,987	3,349	\$478.73	11%	N/A	N/A	N/A	N/A
89039	N/A	N/A	N/A	N/A	0%	N/A	N/A	N/A	N/A	89139	1	\$1,241,150	2,800	\$443.27	0%	N/A	N/A	N/A	N/A
89040	N/A	N/A	N/A	N/A	0%	N/A	N/A	N/A	N/A	89141	4	\$3,180,000	5,487	\$520.34	29%	N/A	N/A	N/A	N/A
89044	1	\$1,080,000	4,591	\$235.24	0%	N/A	N/A	N/A	N/A	89142	N/A	N/A	N/A	N/A	0%	N/A	N/A	N/A	N/A
89046	N/A	N/A	N/A	N/A	0%	N/A	N/A	N/A	N/A	89143	N/A	N/A	N/A	N/A	0%	N/A	N/A	N/A	N/A
89052	8	\$2,349,125	5,202	\$434.24	20%	N/A	N/A	N/A	N/A	89144	5	\$1,290,000	3,291	\$387.79	-7%	N/A	N/A	N/A	N/A
89054	N/A	N/A	N/A	N/A	0%	N/A	N/A	N/A	N/A	89145	1	\$2,225,000	4,758	\$467.63	0%	N/A	N/A	N/A	N/A
89074	1	\$1,200,000	4,960	\$241.94	-26%	N/A	N/A	N/A	N/A	89146	1	\$1,140,000	3,294	\$346.08	0%	N/A	N/A	N/A	N/A
89081	N/A	N/A	N/A	N/A	0%	N/A	N/A	N/A	N/A	89147	1	\$1,000,000	4,349	\$229.94	0%	N/A	N/A	N/A	N/A
89084	N/A	N/A	N/A	N/A	0%	N/A	N/A	N/A	N/A	89148	N/A	N/A	N/A	N/A	N/A	N/A	N/A	N/A	N/A
89085	N/A	N/A	N/A	N/A	0%	N/A	N/A	N/A	N/A	89149	3	\$1,305,667	4,679	\$282.15	-24%	N/A	N/A	N/A	N/A
89086	N/A	N/A	N/A	N/A	0%	N/A	N/A	N/A	N/A	89155	N/A	N/A	N/A	N/A	0%	N/A	N/A	N/A	N/A
89101	1	\$1,100,000	1,203	\$914.38	0%	N/A	N/A	N/A	N/A	89156	N/A	N/A	N/A	N/A	0%	N/A	N/A	N/A	N/A
89102	N/A	N/A	N/A	N/A	N/A	N/A	N/A	N/A	N/A	89158	N/A	N/A	N/A	N/A	0%	N/A	N/A	N/A	N/A
89103	N/A	N/A	N/A	N/A	0%	N/A	N/A	N/A	N/A	89161	1	\$1,478,000	3,102	\$476.47	0%	N/A	N/A	N/A	N/A
89104	N/A	N/A	N/A	N/A	0%	N/A	N/A	N/A	N/A	89166	N/A	N/A	N/A	N/A	0%	N/A	N/A	N/A	N/A
89106	N/A	N/A	N/A	N/A	0%	N/A	N/A	N/A	N/A	89169	N/A	N/A	N/A	N/A	0%	N/A	N/A	N/A	N/A
89107	N/A	N/A	N/A	N/A	N/A	N/A	N/A	N/A	N/A	89178	N/A	N/A	N/A	N/A	N/A	N/A	N/A	N/A	N/A
89108	N/A	N/A	N/A	N/A	0%	N/A	N/A	N/A	N/A	89179	N/A	N/A	N/A	N/A	0%	N/A	N/A	N/A	N/A
89109	N/A	N/A	N/A	N/A	N/A	N/A	N/A	N/A	N/A	89183	2	\$1,242,500	4,424	\$338.41	0%	N/A	N/A	N/A	N/A
										Totals	92	\$2,009,983	4,311	\$459.33	0%	1	\$1,210,000	0	



Townhome Activity 2024 VS 2023



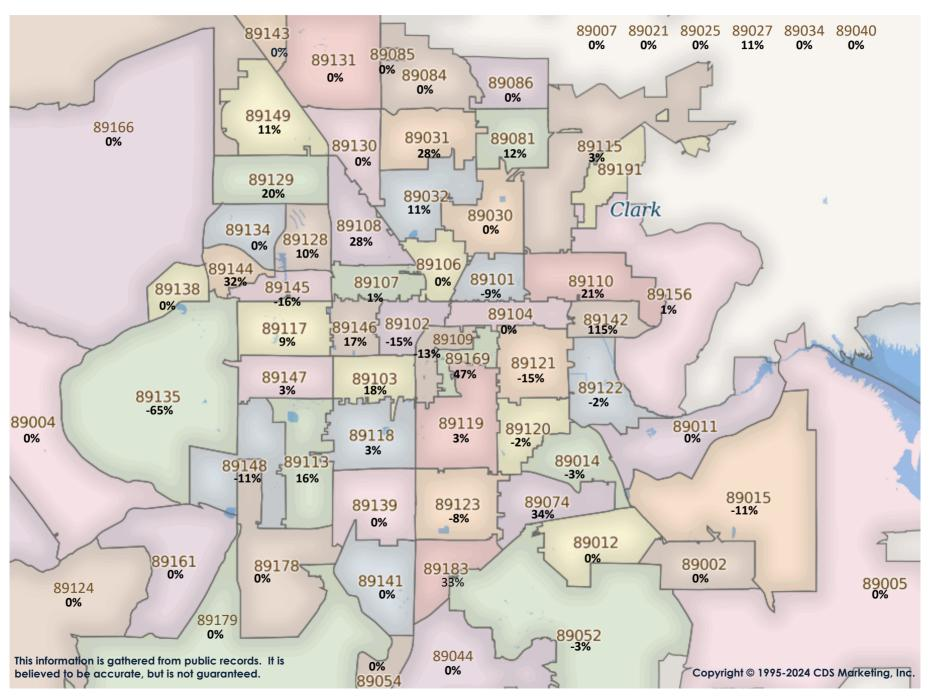


Townhome Activity 2024 VS 2023

<u>Zip</u> Code	<u>Full</u> <u>Sales</u>	Avg Price	<u>Avg</u> <u>Sqft</u>	<u>Avg</u> \$Sqft	YOY Diff	<u>TD</u> Sales	<u>TD</u> Avg Price	<u>REO</u> <u>Sales</u>	<u>REO</u> <u>Avg Price</u>	<u>Zip</u> Code	<u>Full</u> <u>Sales</u>	Avg Price	<u>Avg</u> <u>Sqft</u>	Avg \$Sqft	YOY Diff	<u>TD</u> Sales	<u>TD</u> Avg Price	<u>REO</u> <u>Sales</u>	REO Avg Price
89002	14	\$326,239	1,412	\$232.61	10%	N/A	N/A	N/A	N/A	89110	6	\$179,972	1,027	\$175.97	1%	N/A	N/A	N/A	N/A
89004	N/A	N/A	N/A	N/A	0%	N/A	N/A	N/A	N/A	89113	3	\$485,333	1,978	\$250.27	-12%	N/A	N/A	N/A	N/A
89005	1	\$450,000	1,892	\$237.84	15%	N/A	N/A	N/A	N/A	89115	1	\$325,000	1,666	\$195.08	4%	N/A	N/A	N/A	N/A
89007	N/A	N/A	N/A	N/A	0%	N/A	N/A	N/A	N/A	89117	N/A	N/A	N/A	N/A	0%	N/A	N/A	N/A	N/A
89011	24	\$335,179	1,362	\$243.67	0%	N/A	N/A	N/A	N/A	89118	8	\$326,687	1,476	\$224.46	9%	N/A	N/A	N/A	N/A
89012	1	\$309,000	1,267	\$243.88	-45%	N/A	N/A	N/A	N/A	89119	5	\$222,400	1,095	\$204.67	23%	N/A	N/A	N/A	N/A
89014	3	\$303,833	1,086	\$279.11	28%	N/A	N/A	N/A	N/A	89120	1	\$140,000	924	\$151.52	-4%	N/A	N/A	1	\$210,000
89015	1	\$255,000	1,018	\$250.49	13%	N/A	N/A	N/A	N/A	89121	26	\$281,519	1,648	\$178.10	1%	1	\$211,750	1	\$209,000
89018	N/A	N/A	N/A	N/A	0%	N/A	N/A	N/A	N/A	89122	4	\$293,750	1,209	\$246.39	33%	N/A	N/A	N/A	N/A
89019	N/A	N/A	N/A	N/A	0%	N/A	N/A	N/A	N/A	89123	4	\$310,000	1,267	\$253.02	-5%	N/A	N/A	N/A	N/A
89021	N/A	N/A	N/A	N/A	0%	N/A	N/A	N/A	N/A	89124	N/A	N/A	N/A	N/A	0%	N/A	N/A	N/A	N/A
89025	N/A	N/A	N/A	N/A	0%	N/A	N/A	N/A	N/A	89128	2	\$387,450	1,638	\$235.83	0%	N/A	N/A	N/A	N/A
89027	13	\$306,885	1,410	\$218.76	-3%	N/A	N/A	N/A	N/A	89129	9	\$343,712	1,594	\$219.22	-11%	N/A	N/A	N/A	N/A
89029	7	\$231,357	1,170	\$209.93	0%	N/A	N/A	N/A	N/A	89130	1	\$320,000	1,101	\$290.64	52%	N/A	N/A	N/A	N/A
89030	2	\$161,750	1,036	\$157.19	13%	N/A	N/A	N/A	N/A	89131	1	\$315,000	1,405	\$224.20	26%	N/A	N/A	N/A	N/A
89031	4	\$314,500	1,299	\$242.67	16%	N/A	N/A	N/A	N/A	89134	10	\$357,157	1,314	\$277.11	8%	N/A	N/A	N/A	N/A
89032	4	\$305,500	1,415	\$217.50	10%	N/A	N/A	N/A	N/A	89135	8	\$534,550	1,659	\$333.03	-1%	N/A	N/A	N/A	N/A
89034	N/A	N/A	N/A	N/A	0%	N/A	N/A	N/A	N/A	89138	9	\$655,668	1,856	\$345.25	32%	N/A	N/A	N/A	N/A
89039	N/A	N/A	N/A	N/A	0%	N/A	N/A	N/A	N/A	89139	N/A	N/A	N/A	N/A	0%	N/A	N/A	N/A	N/A
89040	N/A	N/A	N/A	N/A	0%	N/A	N/A	N/A	N/A	89141	5	\$386,172	1,497	\$259.41	3%	N/A	N/A	N/A	N/A
89044	7	\$544,064	1,879	\$285.47	20%	N/A	N/A	N/A	N/A	89142	1	\$272,500	1,418	\$192.17	0%	N/A	N/A	N/A	N/A
89046	N/A	N/A	N/A	N/A	0%	N/A	N/A	N/A	N/A	89143	N/A	N/A	N/A	N/A	0%	N/A	N/A	N/A	N/A
89052	1	\$385,000	1,408	\$273.44	9%	N/A	N/A	N/A	N/A	89144	1	\$384,000	1,873	\$205.02	-10%	N/A	N/A	N/A	N/A
89054	N/A	N/A	N/A	N/A	0%	N/A	N/A	N/A	N/A	89145	8	\$350,350	1,331	\$262.86	5%	N/A	N/A	N/A	N/A
89074	6	\$372,917	1,525	\$247.15	-7%	N/A	N/A	N/A	N/A	89146	1	\$307,000	1,149	\$267.19	31%	N/A	N/A	N/A	N/A
89081	N/A	N/A	N/A	N/A	0%	N/A	N/A	N/A	N/A	89147	10	\$333,350	1,292	\$263.59	11%	N/A	N/A	N/A	N/A
89084	10	\$345,596	1,546	\$227.72	9%	N/A	N/A	N/A	N/A	89148	1	\$400,000	1,607	\$248.91	12%	N/A	N/A	N/A	N/A
89085	N/A	N/A	N/A	N/A	0%	N/A	N/A	N/A	N/A	89149	3	\$324,667	1,581	\$205.96	-11%	N/A	N/A	N/A	N/A
89086	10	\$340,582	1,379	\$247.76	3%	N/A	N/A	N/A	N/A	89155	N/A	N/A	N/A	N/A	0%	N/A	N/A	N/A	N/A
89101	3	\$252,167	1,201	\$200.70	0%	N/A	N/A	N/A	N/A	89156	3	\$254,000	1,410	\$183.83	0%	N/A	N/A	N/A	N/A
89102	3	\$314,333	1,626	\$191.23	-33%	N/A	N/A	N/A	N/A	89158	N/A	N/A	N/A	N/A	0%	N/A	N/A	N/A	N/A
89103	4	\$297,450	1,266	\$241.62	22%	N/A	N/A	N/A	N/A	89161	N/A	N/A	N/A	N/A	0%	N/A	N/A	N/A	N/A
89104	N/A	N/A	N/A	N/A	0%	N/A	N/A	N/A	N/A	89166	N/A	N/A	N/A	N/A	0%	N/A	N/A	N/A	N/A
89106	1	\$230,000	1,120	\$205.36	-15%	N/A	N/A	N/A	N/A	89169	1	\$235,000	1,146	\$205.06	0%	N/A	N/A	N/A	N/A
89107	1	\$305,000	1,585	\$192.43	24%	N/A	N/A	N/A	N/A	89178	3	\$338,167	1,346	\$254.47	10%	N/A	N/A	1	\$342,500
89108	5	\$219,680	921	\$246.78	7%	N/A	N/A	N/A	N/A	89179	N/A	N/A	N/A	N/A	0%	N/A	N/A	N/A	N/A
89109	N/A	N/A	N/A	N/A	0%	N/A	N/A	N/A	N/A	89183	5	\$342,138	1,355	\$257.11	8%	N/A	N/A	N/A	N/A
							l	ı		Totals	265	\$326,231	1,394	\$234.07	4%	1	\$211,750	3	\$253,833



Condo Activity 2024 VS 2023





Condo Activity 2024 VS 2023

<u>Zip</u> Code	<u>Full</u> Sales	<u>Avg</u> <u>Price</u>	Avg Sqft	Avg \$Sqft	YOY Diff	<u>TD</u> Sales	<u>TD</u> Avg Price	<u>REO</u> <u>Sales</u>	<u>REO</u> Avg Price	<u>Zip</u> Code	<u>Full</u> Sales	<u>Avg</u> <u>Price</u>	<u>Avg</u> <u>Sqft</u>	<u>Avg</u> \$Sqft	YOY Diff	<u>TD</u> Sales	<u>TD</u> Avg Price	<u>REO</u> <u>Sales</u>	<u>REO</u> Avg Price
89002	N/A	N/A	N/A	N/A	0%	N/A	N/A	N/A	N/A	89110	3	\$177,000	951	\$189.22	21%	N/A	N/A	1	\$195,000
89004	N/A	N/A	N/A	N/A	0%	N/A	N/A	N/A	N/A	89113	5	\$247,000	919	\$273.21	16%	N/A	N/A	N/A	N/A
89005	N/A	N/A	N/A	N/A	0%	N/A	N/A	N/A	N/A	89115	6	\$164,500	1,078	\$156.65	3%	N/A	N/A	1	\$150,000
89007	N/A	N/A	N/A	N/A	0%	N/A	N/A	N/A	N/A	89117	9	\$236,876	1,044	\$226.83	9%	N/A	N/A	N/A	N/A
89011	3	\$664,667	1,992	\$338.16	0%	1	\$275,000	N/A	N/A	89118	14	\$231,521	1,019	\$232.60	3%	N/A	N/A	N/A	N/A
89012	1	\$253,500	927	\$273.46	0%	N/A	N/A	N/A	N/A	89119	12	\$170,508	844	\$206.65	3%	N/A	N/A	N/A	N/A
89014	8	\$243,643	1,135	\$220.48	-3%	N/A	N/A	N/A	N/A	89120	6	\$221,500	1,087	\$204.54	-2%	N/A	N/A	N/A	N/A
89015	2	\$218,500	1,085	\$201.37	-11%	N/A	N/A	N/A	N/A	89121	2	\$145,000	872	\$163.05	-15%	N/A	N/A	N/A	N/A
89018	N/A	N/A	N/A	N/A	0%	N/A	N/A	N/A	N/A	89122	10	\$187,034	920	\$204.73	-2%	N/A	N/A	N/A	N/A
89019	N/A	N/A	N/A	N/A	0%	N/A	N/A	N/A	N/A	89123	12	\$266,133	1,079	\$244.17	-8%	N/A	N/A	N/A	N/A
89021	N/A	N/A	N/A	N/A	0%	N/A	N/A	N/A	N/A	89124	N/A	N/A	N/A	N/A	0%	N/A	N/A	N/A	N/A
89025	N/A	N/A	N/A	N/A	0%	N/A	N/A	N/A	N/A	89128	20	\$222,759	992	\$229.98	10%	N/A	N/A	1	\$265,000
89027	7	\$196,643	911	\$231.18	11%	N/A	N/A	N/A	N/A	89129	4	\$263,625	1,034	\$257.31	20%	N/A	N/A	N/A	N/A
89029	9	\$144,886	879	\$166.37	-5%	N/A	N/A	N/A	N/A	89130	N/A	N/A	N/A	N/A	0%	N/A	N/A	N/A	N/A
89030	N/A	N/A	N/A	N/A	0%	N/A	N/A	N/A	N/A	89131	N/A	N/A	N/A	N/A	0%	N/A	N/A	N/A	N/A
89031	1	\$273,000	1,089	\$250.69	28%	1	\$247,500	N/A	N/A	89134	3	\$492,333	1,886	\$261.46	0%	N/A	N/A	N/A	N/A
89032	2	\$192,450	1,042	\$183.75	11%	N/A	N/A	N/A	N/A	89135	8	\$664,979	1,809	\$352.57	-65%	N/A	N/A	N/A	N/A
89034	N/A	N/A	N/A	N/A	0%	N/A	N/A	N/A	N/A	89138	2	\$340,000	1,319	\$257.77	0%	N/A	N/A	N/A	N/A
89039	N/A	N/A	N/A	N/A	0%	N/A	N/A	N/A	N/A	89139	N/A	N/A	N/A	N/A	0%	N/A	N/A	N/A	N/A
89040	N/A	N/A	N/A	N/A	0%	N/A	N/A	N/A	N/A	89141	N/A	N/A	N/A	N/A	0%	N/A	N/A	N/A	N/A
89044	N/A	N/A	N/A	N/A	0%	N/A	N/A	N/A	N/A	89142	5	\$181,378	1,011	\$181.85	115%	N/A	N/A	N/A	N/A
89046	N/A	N/A	N/A	N/A	0%	N/A	N/A	N/A	N/A	89143	N/A	N/A	N/A	N/A	0%	N/A	N/A	N/A	N/A
89052	7	\$343,143	1,251	\$281.62	-3%	N/A	N/A	N/A	N/A	89144	9	\$584,066	1,608	\$339.13	32%	N/A	N/A	N/A	N/A
89054	N/A	N/A	N/A	N/A	0%	N/A	N/A	N/A	N/A	89145	18	\$303,101	1,165	\$226.56	-16%	N/A	N/A	N/A	N/A
89074	4	\$265,500	1,039	\$261.61	34%	N/A	N/A	N/A	N/A	89146	2	\$214,000	1,097	\$195.19	17%	N/A	N/A	N/A	N/A
89081	1	\$295,000	1,253	\$235.43	12%	N/A	N/A	N/A	N/A	89147	12	\$235,917	995	\$238.31	3%	N/A	N/A	N/A	N/A
89084	N/A	N/A	N/A	N/A	0%	N/A	N/A	N/A	N/A	89148	5	\$228,900	1,048	\$220.38	-11%	N/A	N/A	N/A	N/A
89085	N/A	N/A	N/A	N/A	0%	N/A	N/A	N/A	N/A	89149	3	\$277,667	1,243	\$223.57	11%	N/A	N/A	N/A	N/A
89086	N/A	N/A	N/A	N/A	0%	N/A	N/A	N/A	N/A	89155	N/A	N/A	N/A	N/A	0%	N/A	N/A	N/A	N/A
89101	6	\$402,800	1,190	\$326.75	-9%	N/A	N/A	N/A	N/A	89156	4	\$204,900	1,251	\$165.31	1%	N/A	N/A	1	\$138,500
89102	4	\$299,247	1,309	\$208.82	-15%	N/A	N/A	N/A	N/A	89158	12	\$2,348,325	1,632	\$1,086.35	13%	N/A	N/A	N/A	N/A
89103	30	\$296,897	892	\$318.27	18%	N/A	N/A	N/A	N/A	89161	N/A	N/A	N/A	N/A	0%	N/A	N/A	N/A	N/A
89104	N/A	N/A	N/A	N/A	0%	N/A	N/A	N/A	N/A	89166	N/A	N/A	N/A	N/A	0%	N/A	N/A	N/A	N/A
89106	N/A	N/A	N/A	N/A	0%	N/A	N/A	N/A	N/A	89169	17	\$194,502	918	\$216.78	47%	N/A	N/A	N/A	N/A
89107	2	\$182,500	768	\$237.29	1%	N/A	N/A	N/A	N/A	89178	N/A	N/A	N/A	N/A	0%	N/A	N/A	N/A	N/A
89108	6	\$218,833	1,053	\$211.58	28%	N/A	N/A	N/A	N/A	89179	N/A	N/A	N/A	N/A	0%	N/A	N/A	N/A	N/A
89109	36	\$423,083	1,139	\$422.39	-13%	N/A	N/A	1	\$430,500	89183	2	\$210,500	740	\$284.63	33%	N/A	N/A	N/A	N/A
					-			l		Totals	334	\$323,914	1,128	\$260.65	4%	2	\$261,250	5	\$235,800



January 2024

Type of Purchase	Total Purchases
Cash	544
Financed	1,118

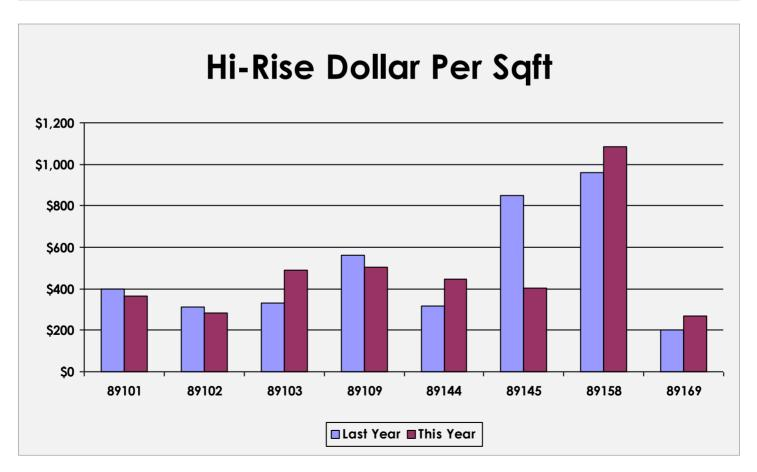
Type of Loan	Total Loans
Conventional	703
FHA	280
VA	112
Other	23

Type of Sale	Total Sales
New Build	128
Resale	1,471
Short Sale	2
Trustee's Deed	29
REO Sale	31
Total (County Records)	1,661



Las Vegas Hi-Rise Market Report January 2024

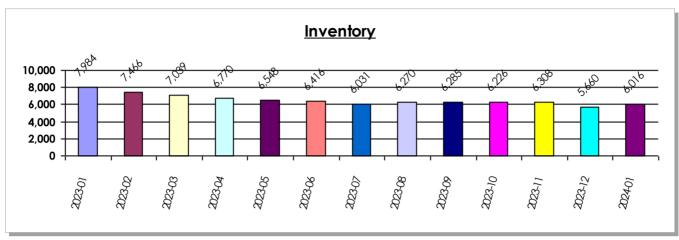
Zip Code	2023 Sales	2023 Price	2023 \$ Sqft	2024 Sales	2024 Price	2024 \$ Sqft	\$ Sqft Change
89101	5	\$419,160	\$399.60	5	\$459,340	\$365.64	-8%
89102	3	\$377,967	\$310.31	2	\$472,919	\$281.43	-9%
89103	6	\$456,667	\$333.04	4	\$687,000	\$488.51	47%
89109	21	\$482,810	\$562.47	23	\$492,609	\$506.03	-10%
89144	1	\$790,000	\$316.38	3	\$1,068,530	\$444.63	41%
89145	1	\$5,450,000	\$851.03	3	\$906,333	\$401.70	-53%
89158	4	\$1,210,625	\$958.17	12	\$2,348,325	\$1,086.35	13%
89169	2	\$190,000	\$202.94	3	\$295,000	\$269.30	33%

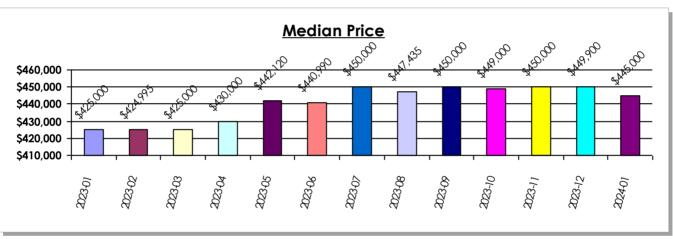




SFR Inventory Report

Clark County January 2024





<u>Days on Market</u>												
<u>Year-Month</u>	<u>01-30</u>	<u>31-60</u>	<u>61-90</u>	<u>91-120</u>	<u>120 or More</u>							
2023-01	38.5%	23.8%	16.1%	9.8%	11.8%							
2023-02	41.1%	19.9%	13.2%	10.8%	15.0%							
2023-03	49.6%	16.1%	10.9%	9.7%	13.7%							
2023-04	53.6%	17.9%	9.9%	5.9%	12.7%							
2023-05	60.6%	16.5%	8.1%	4.3%	10.5%							
2023-06	65.5%	15.8%	7.2%	4.3%	7.2%							
2023-07	68.7%	14.5%	7.5%	3.9%	5.4%							
2023-08	69.8%	15.5%	6.4%	3.5%	4.7%							
2023-09	68.0%	17.7%	6.4%	3.4%	4.4%							
2023-10	67.2%	17.3%	6.9%	3.7%	4.8%							
2023-11	65.5%	17.5%	8.8%	4.2%	4.0%							
2023-12	57.6%	20.9%	12.3%	4.9%	4.3%							
2024-01	52.5%	22.7%	11.8%	6.9%	6.2%							



Investor Report

Clark County January 2024

Single Family Residence

Home Purchase refers to buyers intending to live at the property. Investment Purchase refers to owners intending to rent or flip the property. %Investors refers to owners with a history of investment.

89002 \$409,951.00 \$7.14% 42.86% 10.71% 89005 \$480,000.00 81.82% 18.18% 0.00% 89007 \$469,000.00 0.00% 100.00% 0.00% 89011 \$504,000.00 46.03% 53.97% 38.10% 89012 \$519,000.00 52.00% 48.00% 20.00% 89014 \$473,000.00 54.55% 45.45% 18.18% 89015 \$430,000.00 57.45% 42.55% 31.91% 89018 \$385,000.00 0.00% 100.00% 0.00% 89019 \$0.00 0.00% 100.00% 0.00% 89025 \$0.00 0.00% 100.00% 0.00% 100.00% 0.00% 89027 \$425,000.00 75.00% 25.00% 12.50% 89030 \$270,000.00 50.00% 50.00% 50.00% 89031 \$389,888.00 61.76% 38.24% 16.18% 89039 \$374,900.00 50.00% 50.00% 50.00% 22.20% 89039 \$374,900.00 50.00% 50.00% 50.00% 0.00% 89039 \$0.00 0.00% 50.00% 50.00% 50.00% 50.00% 89039 \$0.00 0.00% 5	<u>ZipCode</u>	<u>MedianPrice</u>	<u>Home Purchase</u>	<u>Investor Purchase</u>	<u>% Investors</u>
89007 \$469,000.00 0.00% 100.00% 0.00% 89011 \$504,000.00 46.03% 53,97% 38.10% 89012 \$519,000.00 52.00% 48.00% 20.00% 89014 \$473,000.00 52.00% 48.00% 20.00% 89015 \$430,000.00 57.45% 42.55% 31.91% 89018 \$385,000.00 0.00% 100.00% 0.00% 89019 \$0.00 0.00% 100.00% 0.00% 89021 \$0.00 0.00% 100.00% 0.00% 89025 \$0.00 0.00% 100.00% 0.00% 89027 \$425,000.00 75.00% 25.00% 12.50% 89030 \$270,000.00 50.00% 50.00% 20.00% 89031 \$389,888.00 61.76% 38.24% 16.18% 89032 \$377,900.00 55.56% 44.44% 22.22% 89034 \$374,900.00 50.00% 0.00% 0.00% 89039 \$0.00	89002	\$409,951.00	57.14%	42.86%	10.71%
89011 \$504,000.00 46.03% 53.97% 38.10% 89012 \$\$19,000.00 52.00% 48.00% 20.00% 89014 \$473,000.00 54.55% 45.45% 18.18% 89015 \$430,000.00 57.45% 42.55% 31.91% 89018 \$385,000.00 0.00% 100.00% 0.00% 89019 \$0.00 0.00% 100.00% 0.00% 89021 \$0.00 0.00% 100.00% 0.00% 89025 \$0.00 0.00% 0.00% 12.50% 89027 \$425,000.00 75.00% 25.00% 12.50% 89029 \$300,000.00 66.67% 33.33% 0.00% 89030 \$270,000.00 50.00% 50.00% 20.00% 89031 \$389,888.00 61.76% 38.24% 16.18% 89032 \$377,900.00 55.56% 44.44% 22.22% 89034 \$374,900.00 50.00% 50.00% 0.00% 89040 \$0.00	89005	\$480,000.00	81.82%	18.18%	0.00%
89012 \$519,000.00 52,00% 48,00% 20,00% 89014 \$473,000.00 54,55% 45,45% 18,18% 89015 \$430,000.00 57,45% 42,55% 31,91% 89018 \$385,000.00 0,00% 100,00% 0,00% 89019 \$0.00 0,00% 0,00% 0,00% 89021 \$0.00 0,00% 100,00% 0,00% 89025 \$0.00 0,00% 25,00% 12,50% 89029 \$300,000.00 66,67% 33,33% 0,00% 89030 \$270,000.00 50,00% 50,00% 20,00% 89031 \$389,888.00 61,76% 38,24% 16,18% 89032 \$377,900.00 55,56% 44,44% 22,22% 89034 \$374,900.00 50,00% 50,00% 0,00% 89039 \$0.00 0,00% 0,00% 0,00% 89040 \$0.00 0,00% 10,00% 0,00% 89044 \$560,000.00 69,57%	89007	\$469,000.00	0.00%	100.00%	0.00%
89014 \$473,000.00 54.55% 45.45% 18.18% 89015 \$430,000.00 57.45% 42.55% 31.91% 89018 \$385,000.00 0.00% 100.00% 0.00% 89019 \$0.00 0.00% 100.00% 0.00% 89021 \$0.00 0.00% 100.00% 0.00% 89025 \$0.00 0.00% 0.00% 0.00% 89027 \$425,000.00 75.00% 25.00% 12.50% 89030 \$270,000.00 50.00% 50.00% 20.00% 89031 \$389,888.00 61.76% 38.24% 16.18% 89032 \$377,900.00 55.56% 44.44% 22.22% 89034 \$374,900.00 50.00% 50.00% 0.00% 89039 \$0.00 0.00% 50.00% 0.00% 89040 \$0.00 0.00% 50.00% 0.00% 89044 \$560,000.00 69.57% 30.43% 8.70% 89052 \$680,000.0 53.97%	89011	\$504,000.00	46.03%	53.97%	38.10%
89015 \$430,000.00 57.45% 42.55% 31.91% 89018 \$385,000.00 0.00% 100.00% 0.00% 89019 \$0.00 0.00% 0.00% 0.00% 89021 \$0.00 0.00% 100.00% 0.00% 89025 \$0.00 0.00% 0.00% 0.00% 89027 \$425,000.00 75.00% 25.00% 12.50% 89039 \$300,000.00 66.67% 33.33% 0.00% 89030 \$270,000.00 50.00% 50.00% 20.00% 89031 \$389,888.00 61.76% 38.24% 16.18% 89032 \$377,900.00 55.56% 44.44% 22.22% 89034 \$374,900.00 50.00% 50.00% 0.00% 89039 \$0.00 0.00% 0.00% 0.00% 89040 \$0.00 0.00% 100.00% 0.00% 89044 \$560,000.00 69.57% 30.43% 8.70% 89052 \$680,000.00 53.97% 46.03% 6.35% 89054 \$0.00 0.00% 0.0	89012	\$519,000.00	52.00%	48.00%	20.00%
89018 \$385,000.00 0.00% 100.00% 0.00% 89019 \$0.00 0.00% 0.00% 0.00% 89021 \$0.00 0.00% 100.00% 0.00% 89025 \$0.00 0.00% 0.00% 0.00% 89027 \$425,000.00 75,00% 25,00% 12,50% 89029 \$300,000.00 66,67% 33,33% 0.00% 89031 \$389,888.00 61,76% 38,24% 16,18% 89032 \$377,900.00 55,56% 44,44% 22,22% 89034 \$374,900.00 50,00% 50,00% 0.00% 89039 \$0.00 0.00% 0.00% 0.00% 89040 \$0.00 0.00% 0.00% 0.00% 89044 \$560,000.00 69,57% 30,43% 8,70% 89052 \$680,000.00 53,97% 46,03% 6,35% 89054 \$0.00 0.00% 0.00% 0.00% 89054 \$0.00 0.00% 0.00% <td>89014</td> <td>\$473,000.00</td> <td>54.55%</td> <td>45.45%</td> <td>18.18%</td>	89014	\$473,000.00	54.55%	45.45%	18.18%
89019 \$0.00 0.00% 0.00% 0.00% 89021 \$0.00 0.00% 100.00% 0.00% 89025 \$0.00 0.00% 0.00% 0.00% 89027 \$425,000.00 75.00% 25.00% 12.50% 89029 \$300,000.00 66.67% 33.33% 0.00% 89030 \$270,000.00 50.00% 50.00% 20.00% 89031 \$389,888.00 61.76% 38.24% 16.18% 89032 \$377,900.00 55.56% 44.44% 22.22% 89034 \$374,900.00 50.00% 50.00% 0.00% 89039 \$0.00 0.00% 0.00% 0.00% 89040 \$0.00 0.00% 100.00% 0.00% 89044 \$560,000.00 69.57% 30.43% 8.70% 89046 \$0.00 0.00% 0.00% 0.00% 89052 \$680,000.00 53.97% 46.03% 6.35% 89054 \$0.00 0.00% 0.00%<	89015	\$430,000.00	57.45%	42.55%	31.91%
89021 \$0.00 0.00% 100.00% 0.00% 89025 \$0.00 0.00% 0.00% 0.00% 89027 \$425,000.00 75.00% 25.00% 12.50% 89029 \$300,000.00 66.67% 33.33% 0.00% 89030 \$270,000.00 50.00% 50.00% 20.00% 89031 \$389,888.00 61.76% 38.24% 16.18% 89032 \$377,900.00 55.56% 44.44% 22.22% 89034 \$374,900.00 50.00% 50.00% 0.00% 89049 \$0.00 0.00% 0.00% 0.00% 89040 \$0.00 0.00% 100.00% 0.00% 89044 \$560,000.00 69.57% 30.43% 8.70% 89046 \$0.00 0.00% 0.00% 0.00% 89052 \$680,000.00 53.97% 46.03% 6.35% 89054 \$0.00 0.00% 0.00% 15.38% 89081 \$440,000.00 74.29% <t< td=""><td>89018</td><td>\$385,000.00</td><td>0.00%</td><td>100.00%</td><td>0.00%</td></t<>	89018	\$385,000.00	0.00%	100.00%	0.00%
89025 \$0.00 0.00% 0.00% 0.00% 89027 \$425,000.00 75.00% 25.00% 12.50% 89029 \$300,000.00 66.67% 33.33% 0.00% 89030 \$270,000.00 50.00% 50.00% 20,00% 89031 \$389,888.00 61.76% 38.24% 16.18% 89032 \$377,900.00 55.56% 44.44% 22.22% 89034 \$374,900.00 50.00% 50.00% 0.00% 89039 \$0.00 0.00% 0.00% 0.00% 89040 \$0.00 0.00% 100.00% 0.00% 89044 \$560,000.00 69.57% 30.43% 8.70% 89052 \$680,000.00 53.97% 46.03% 6.35% 89054 \$0.00 0.00% 0.00% 0.00% 89074 \$460,000.00 53.85% 46.15% 15.38% 89081 \$400,000.00 74.29% 25.71% 11.43% 89084 \$432,000.00 60.00%<	89019	\$0.00	0.00%	0.00%	0.00%
89027 \$425,000,00 75.00% 25.00% 12.50% 89029 \$300,000.00 66.67% 33.33% 0.00% 89030 \$270,000.00 50.00% 50.00% 20.00% 89031 \$389,888.00 61.76% 38.24% 16.18% 89032 \$377,900.00 55.56% 44.44% 22.22% 89034 \$374,900.00 50.00% 50.00% 0.00% 89039 \$0.00 0.00% 0.00% 0.00% 89040 \$0.00 0.00% 100.00% 0.00% 89044 \$560,000.00 69.57% 30.43% 8.70% 89044 \$560,000.00 69.57% 30.43% 8.70% 89052 \$680,000.00 53.97% 46.03% 6.35% 89054 \$0.00 0.00% 0.00% 0.00% 89074 \$460,000.00 53.85% 46.15% 15.38% 89081 \$400,000.00 74.29% 25.71% 11.43% 89085 \$455,000.00 <td< td=""><td>89021</td><td>\$0.00</td><td>0.00%</td><td>100.00%</td><td>0.00%</td></td<>	89021	\$0.00	0.00%	100.00%	0.00%
89029 \$300,000.00 66.67% 33.33% 0.00% 89030 \$270,000.00 50.00% 20.00% 89031 \$389,888.00 61.76% 38.24% 16.18% 89032 \$377,900.00 55.56% 44.44% 22.22% 89034 \$374,900.00 50.00% 50.00% 0.00% 89039 \$0.00 0.00% 0.00% 0.00% 89040 \$560,000.00 69.57% 30.43% 8.70% 89044 \$560,000.00 69.57% 30.43% 8.70% 89046 \$0.00 0.00% 0.00% 0.00% 89052 \$680,000.00 53.97% 46.03% 6.35% 89054 \$0.00 0.00% 0.00% 0.00% 89074 \$460,000.00 53.85% 46.15% 15.38% 89081 \$400,000.00 74.29% 25.71% 11.43% 89084 \$432,000.00 60.00% 40.00% 20.00% 89085 \$445,000.00 36.36% 63.64% 63.64% 89101 \$306,000.00 25.00% 75.0	89025	\$0.00	0.00%	0.00%	0.00%
89030 \$270,000.00 50.00% 20.00% 89031 \$389,888.00 61.76% 38.24% 16.18% 89032 \$377,900.00 55.56% 44.44% 22.22% 89034 \$374,900.00 50.00% 50.00% 0.00% 89039 \$0.00 0.00% 0.00% 0.00% 89040 \$0.00 0.00% 100.00% 0.00% 89044 \$560,000.00 69.57% 30.43% 8.70% 89046 \$0.00 0.00% 0.00% 0.00% 89052 \$680,000.00 53.97% 46.03% 6.35% 89054 \$0.00 0.00% 0.00% 0.00% 89074 \$460,000.00 53.85% 46.15% 15.38% 89081 \$400,000.00 74.29% 25.71% 11.43% 89084 \$432,000.00 60.00% 40.00% 20.00% 89085 \$455,000.00 66.67% 33.33% 33.33% 33.33% 33.33% 89086 \$397,000.00 5	89027	\$425,000.00	75.00%	25.00%	12.50%
89031 \$389,888.00 61.76% 38.24% 16.18% 89032 \$377,900.00 55.56% 44.44% 22.22% 89034 \$374,900.00 50.00% 50.00% 0.00% 89039 \$0.00 0.00% 0.00% 0.00% 89040 \$0.00 0.00% 100.00% 0.00% 89044 \$560,000.00 69.57% 30.43% 8.70% 89046 \$0.00 0.00% 0.00% 0.00% 89052 \$680,000.00 53.97% 46.03% 6.35% 89054 \$0.00 0.00% 0.00% 0.00% 89074 \$460,000.00 53.85% 46.15% 15.38% 89081 \$400,000.00 74.29% 25.71% 11.43% 89084 \$432,000.00 60.00% 40.00% 20.00% 89085 \$455,000.00 66.67% 33.33% 33.33% 89086 \$397,000.00 25.00% 75.00% 37.50% 89101 \$306,000.00 25.00% 75.00% 37.50% 89104 \$335,500.00 45.00% <td>89029</td> <td>\$300,000.00</td> <td>66.67%</td> <td>33.33%</td> <td>0.00%</td>	89029	\$300,000.00	66.67%	33.33%	0.00%
89032 \$377,900.00 55.56% 44.44% 22.22% 89034 \$374,900.00 50.00% 50.00% 0.00% 89039 \$0.00 0.00% 0.00% 0.00% 89040 \$0.00 0.00% 100.00% 0.00% 89044 \$560,000.00 69.57% 30.43% 8.70% 89046 \$0.00 0.00% 0.00% 0.00% 89052 \$680,000.00 53.97% 46.03% 6.35% 89054 \$0.00 0.00% 0.00% 0.00% 89074 \$460,000.00 53.85% 46.15% 15.38% 89081 \$400,000.00 74.29% 25.71% 11.43% 89084 \$432,000.00 60.00% 40.00% 20.00% 89085 \$455,000.00 66.67% 33.33% 33.33% 89086 \$397,000.00 36.36% 63.64% 63.64% 89101 \$306,000.00 25.00% 75.00% 37.50% 89102 \$360,000.00 53.85% 46.15% 23.08% 89103 \$445,000.00 62.50% <td>89030</td> <td>\$270,000.00</td> <td>50.00%</td> <td>50.00%</td> <td>20.00%</td>	89030	\$270,000.00	50.00%	50.00%	20.00%
89034 \$374,900.00 50.00% 50.00% 0.00% 89039 \$0.00 0.00% 0.00% 0.00% 89040 \$0.00 0.00% 100.00% 0.00% 89044 \$560,000.00 69.57% 30.43% 8.70% 89046 \$0.00 0.00% 0.00% 0.00% 89052 \$680,000.00 53.97% 46.03% 6.35% 89054 \$0.00 0.00% 0.00% 0.00% 89074 \$460,000.00 53.85% 46.15% 15.38% 89081 \$400,000.00 74.29% 25.71% 11.43% 89084 \$432,000.00 60.00% 40.00% 20.00% 89085 \$455,000.00 66.67% 33.33% 33.33% 89086 \$397,000.00 25.00% 75.00% 37.50% 89101 \$360,000.00 25.00% 75.00% 37.50% 89102 \$360,000.00 53.85% 46.15% 23.08% 89103 \$445,000.00 62.50%	89031	\$389,888.00	61.76%	38.24%	16.18%
89039 \$0.00 0.00% 0.00% 0.00% 89040 \$0.00 0.00% 100.00% 0.00% 89044 \$560,000.00 69.57% 30.43% 8.70% 89046 \$0.00 0.00% 0.00% 0.00% 89052 \$680,000.00 53.97% 46.03% 6.35% 89054 \$0.00 0.00% 0.00% 0.00% 89074 \$460,000.00 53.85% 46.15% 15.38% 89081 \$400,000.00 74.29% 25.71% 11.43% 89084 \$432,000.00 60.00% 40.00% 20.00% 89085 \$455,000.00 66.67% 33.33% 33.33% 89086 \$397,000.00 36.36% 63.64% 63.64% 89101 \$360,000.00 25.00% 75.00% 37.50% 89102 \$360,000.00 53.85% 46.15% 23.08% 89103 \$445,000.00 52.50% 37.50% 0.00% 89104 \$335,500.00 45.00%	89032	\$377,900.00	55.56%	44.44%	22.22%
89040 \$0.00 0.00% 100.00% 0.00% 89044 \$560,000.00 69.57% 30.43% 8.70% 89046 \$0.00 0.00% 0.00% 0.00% 89052 \$680,000.00 53.97% 46.03% 6.35% 89054 \$0.00 0.00% 0.00% 0.00% 89074 \$460,000.00 53.85% 46.15% 15.38% 89081 \$400,000.00 74.29% 25.71% 11.43% 89084 \$432,000.00 60.00% 40.00% 20.00% 89085 \$455,000.00 66.67% 33.33% 33.33% 89086 \$397,000.00 36.36% 63.64% 63.64% 89101 \$306,000.00 25.00% 75.00% 37.50% 89102 \$360,000.00 53.85% 46.15% 23.08% 89103 \$445,000.00 62.50% 37.50% 0.00% 89104 \$335,500.00 45.00% 55.00% 15.00% 89106 \$290,000.00 <	89034	\$374,900.00	50.00%	50.00%	0.00%
89044 \$560,000.00 69.57% 30.43% 8.70% 89046 \$0.00 0.00% 0.00% 0.00% 89052 \$680,000.00 53.97% 46.03% 6.35% 89054 \$0.00 0.00% 0.00% 0.00% 89074 \$460,000.00 53.85% 46.15% 15.38% 89081 \$400,000.00 74.29% 25.71% 11.43% 89084 \$432,000.00 60.00% 40.00% 20.00% 89085 \$455,000.00 66.67% 33.33% 33.33% 89086 \$397,000.00 36.36% 63.64% 63.64% 89101 \$306,000.00 25.00% 75.00% 37.50% 89102 \$360,000.00 53.85% 46.15% 23.08% 89103 \$445,000.00 62.50% 37.50% 0.00% 89104 \$335,500.00 45.00% 55.00% 15.00% 89106 \$290,000.00 25.00% 75.00% 37.50% 89107 \$342,000.00 25.38% 47.62% 9.52%	89039	\$0.00	0.00%	0.00%	0.00%
89046 \$0.00 0.00% 0.00% 0.00% 89052 \$680,000.00 53.97% 46.03% 6.35% 89054 \$0.00 0.00% 0.00% 0.00% 89074 \$460,000.00 53.85% 46.15% 15.38% 89081 \$400,000.00 74.29% 25.71% 11.43% 89084 \$432,000.00 60.00% 40.00% 20.00% 89085 \$455,000.00 66.67% 33.33% 33.33% 89086 \$397,000.00 36.36% 63.64% 63.64% 89101 \$306,000.00 25.00% 75.00% 37.50% 89102 \$360,000.00 53.85% 46.15% 23.08% 89103 \$445,000.00 62.50% 37.50% 0.00% 89104 \$335,500.00 45.00% 55.00% 15.00% 89106 \$290,000.00 25.00% 75.00% 37.50% 89107 \$342,000.00 33.33% 66.67% 21.21% 89108 \$350,000.00 52.38% 47.62% 9.52%	89040	\$0.00	0.00%	100.00%	0.00%
89052 \$680,000.00 53.97% 46.03% 6.35% 89054 \$0.00 0.00% 0.00% 0.00% 89074 \$460,000.00 53.85% 46.15% 15.38% 89081 \$400,000.00 74.29% 25.71% 11.43% 89084 \$432,000.00 60.00% 40.00% 20.00% 89085 \$455,000.00 66.67% 33.33% 33.33% 89086 \$397,000.00 36.36% 63.64% 63.64% 89101 \$306,000.00 25.00% 75.00% 37.50% 89102 \$360,000.00 53.85% 46.15% 23.08% 89103 \$445,000.00 62.50% 37.50% 0.00% 89104 \$335,500.00 45.00% 55.00% 15.00% 89106 \$290,000.00 25.00% 75.00% 37.50% 89107 \$342,000.00 33.33% 66.67% 21.21% 89108 \$350,000.00 52.38% 47.62% 9.52%	89044	\$560,000.00	69.57%	30.43%	8.70%
89054 \$0.00 0.00% 0.00% 0.00% 89074 \$460,000.00 53.85% 46.15% 15.38% 89081 \$400,000.00 74.29% 25.71% 11.43% 89084 \$432,000.00 60.00% 40.00% 20.00% 89085 \$455,000.00 66.67% 33.33% 33.33% 89086 \$397,000.00 36.36% 63.64% 63.64% 89101 \$306,000.00 25.00% 75.00% 37.50% 89102 \$360,000.00 53.85% 46.15% 23.08% 89103 \$445,000.00 62.50% 37.50% 0.00% 89104 \$335,500.00 45.00% 55.00% 15.00% 89106 \$290,000.00 25.00% 75.00% 37.50% 89107 \$342,000.00 33.33% 66.67% 21.21% 89108 \$350,000.00 52.38% 47.62% 9.52%	89046	\$0.00	0.00%	0.00%	0.00%
89074 \$460,000.00 53.85% 46.15% 15.38% 89081 \$400,000.00 74.29% 25.71% 11.43% 89084 \$432,000.00 60.00% 40.00% 20.00% 89085 \$455,000.00 66.67% 33.33% 33.33% 89086 \$397,000.00 36.36% 63.64% 63.64% 89101 \$306,000.00 25.00% 75.00% 37.50% 89102 \$360,000.00 53.85% 46.15% 23.08% 89103 \$445,000.00 62.50% 37.50% 0.00% 89104 \$335,500.00 45.00% 55.00% 15.00% 89106 \$290,000.00 25.00% 75.00% 37.50% 89107 \$342,000.00 33.33% 66.67% 21.21% 89108 \$350,000.00 52.38% 47.62% 9.52%	89052	\$680,000.00	53.97%	46.03%	6.35%
89081 \$400,000.00 74.29% 25.71% 11.43% 89084 \$432,000.00 60.00% 40.00% 20.00% 89085 \$455,000.00 66.67% 33.33% 33.33% 89086 \$397,000.00 36.36% 63.64% 63.64% 89101 \$306,000.00 25.00% 75.00% 37.50% 89102 \$360,000.00 53.85% 46.15% 23.08% 89103 \$445,000.00 62.50% 37.50% 0.00% 89104 \$335,500.00 45.00% 55.00% 15.00% 89106 \$290,000.00 25.00% 75.00% 37.50% 89107 \$342,000.00 33.33% 66.67% 21.21% 89108 \$350,000.00 52.38% 47.62% 9.52%	89054	\$0.00	0.00%	0.00%	0.00%
89084 \$432,000.00 60.00% 40.00% 20.00% 89085 \$455,000.00 66.67% 33.33% 33.33% 89086 \$397,000.00 36.36% 63.64% 63.64% 89101 \$306,000.00 25.00% 75.00% 37.50% 89102 \$360,000.00 53.85% 46.15% 23.08% 89103 \$445,000.00 62.50% 37.50% 0.00% 89104 \$335,500.00 45.00% 55.00% 15.00% 89106 \$290,000.00 25.00% 75.00% 37.50% 89107 \$342,000.00 33.33% 66.67% 21.21% 89108 \$350,000.00 52.38% 47.62% 9.52%	89074	\$460,000.00	53.85%	46.15%	15.38%
89085 \$455,000.00 66.67% 33.33% 33.33% 89086 \$397,000.00 36.36% 63.64% 63.64% 89101 \$306,000.00 25.00% 75.00% 37.50% 89102 \$360,000.00 53.85% 46.15% 23.08% 89103 \$445,000.00 62.50% 37.50% 0.00% 89104 \$335,500.00 45.00% 55.00% 15.00% 89106 \$290,000.00 25.00% 75.00% 37.50% 89107 \$342,000.00 33.33% 66.67% 21.21% 89108 \$350,000.00 52.38% 47.62% 9.52%	89081	\$400,000.00	74.29%	25.71%	11.43%
89086 \$397,000.00 36.36% 63.64% 63.64% 89101 \$306,000.00 25.00% 75.00% 37.50% 89102 \$360,000.00 53.85% 46.15% 23.08% 89103 \$445,000.00 62.50% 37.50% 0.00% 89104 \$335,500.00 45.00% 55.00% 15.00% 89106 \$290,000.00 25.00% 75.00% 37.50% 89107 \$342,000.00 33.33% 66.67% 21.21% 89108 \$350,000.00 52.38% 47.62% 9.52%	89084	\$432,000.00	60.00%	40.00%	20.00%
89101 \$306,000.00 25.00% 75.00% 37.50% 89102 \$360,000.00 53.85% 46.15% 23.08% 89103 \$445,000.00 62.50% 37.50% 0.00% 89104 \$335,500.00 45.00% 55.00% 15.00% 89106 \$290,000.00 25.00% 75.00% 37.50% 89107 \$342,000.00 33.33% 66.67% 21.21% 89108 \$350,000.00 52.38% 47.62% 9.52%	89085	\$455,000.00	66.67%	33.33%	33.33%
89102 \$360,000.00 53.85% 46.15% 23.08% 89103 \$445,000.00 62.50% 37.50% 0.00% 89104 \$335,500.00 45.00% 55.00% 15.00% 89106 \$290,000.00 25.00% 75.00% 37.50% 89107 \$342,000.00 33.33% 66.67% 21.21% 89108 \$350,000.00 52.38% 47.62% 9.52%	89086	\$397,000.00	36.36%	63.64%	63.64%
89103 \$445,000.00 62.50% 37.50% 0.00% 89104 \$335,500.00 45.00% 55.00% 15.00% 89106 \$290,000.00 25.00% 75.00% 37.50% 89107 \$342,000.00 33.33% 66.67% 21.21% 89108 \$350,000.00 52.38% 47.62% 9.52%	89101	\$306,000.00	25.00%	75.00%	37.50%
89104 \$335,500.00 45.00% 55.00% 15.00% 89106 \$290,000.00 25.00% 75.00% 37.50% 89107 \$342,000.00 33.33% 66.67% 21.21% 89108 \$350,000.00 52.38% 47.62% 9.52%	89102	\$360,000.00	53.85%	46.15%	23.08%
89106 \$290,000.00 25.00% 75.00% 37.50% 89107 \$342,000.00 33.33% 66.67% 21.21% 89108 \$350,000.00 52.38% 47.62% 9.52%	89103	\$445,000.00	62.50%	37.50%	0.00%
89107 \$342,000.00 33.33% 66.67% 21.21% 89108 \$350,000.00 52.38% 47.62% 9.52%	89104	\$335,500.00	45.00%	55.00%	15.00%
89108 \$350,000.00 52.38% 47.62% 9.52%	89106	\$290,000.00	25.00%	75.00%	37.50%
· · · · · · · · · · · · · · · · · · ·	89107	\$342,000.00	33.33%	66.67%	21.21%
89109 \$650,000.00 66.67% 33.33% 0.00%	89108	\$350,000.00	52.38%	47.62%	9.52%
	89109	\$650,000.00	66.67%	33.33%	0.00%



Investor Report

Clark County January 2024

Single Family Residence

Home Purchase refers to buyers intending to live at the property. Investment Purchase refers to owners intending to rent or flip the property. %Investors refers to owners with a history of investment.

<u> ZipCode</u>	<u>MedianPrice</u>	<u>Home Purchase</u>	<u>Investor Purchase</u>	% Investors
89110	\$356,000.00	58.62%	41.38%	6.90%
89113	\$530,000.00	56.67%	43.33%	6.67%
89115	\$315,000.00	50.00%	50.00%	27.78%
89117	\$551,500.00	66.67%	33.33%	2.38%
89118	\$475,000.00	53.85%	46.15%	0.00%
89119	\$355,000.00	62.50%	37.50%	12.50%
89120	\$395,000.00	30.00%	70.00%	15.00%
89121	\$365,000.00	57.14%	42.86%	5.71%
89122	\$360,000.00	67.86%	32.14%	17.86%
89123	\$410,000.00	72.22%	27.78%	5.56%
89124	\$162,000.00	0.00%	100.00%	0.00%
89128	\$450,000.00	60.61%	39.39%	6.06%
89129	\$439,000.00	66.67%	33.33%	15.38%
89130	\$438,000.00	56.25%	43.75%	9.38%
89131	\$496,000.00	70.21%	29.79%	8.51%
89134	\$470,000.00	36.36%	63.64%	21.21%
89135	\$605,500.00	72.73%	27.27%	11.36%
89138	\$850,000.00	56.41%	43.59%	23.08%
89139	\$445,000.00	57.14%	42.86%	11.90%
89141	\$499,900.00	54.55%	45.45%	36.36%
89142	\$360,000.00	60.00%	40.00%	20.00%
89143	\$395,000.00	53.85%	46.15%	30.77%
89144	\$517,000.00	50.00%	50.00%	14.29%
89145	\$365,000.00	36.00%	64.00%	36.00%
89146	\$550,647.00	18.18%	81.82%	18.18%
89147	\$430,000.00	67.65%	32.35%	14.71%
89148	\$482,000.00	54.76%	45.24%	9.52%
89149	\$407,000.00	73.17%	26.83%	7.32%
89156	\$323,000.00	59.09%	40.91%	18.18%
89158	\$0.00	0.00%	0.00%	0.00%
89161	\$1,478,000.00	0.00%	100.00%	0.00%
89166	\$459,990.00	58.18%	41.82%	29.09%
89169	\$340,000.00	40.00%	60.00%	0.00%
89178	\$445,000.00	64.71%	35.29%	8.82%
89179	\$436,000.00	62.50%	37.50%	25.00%
89183	\$415,000.00	66.67%	33.33%	0.00%



Loan Ratio by Zip Code January 2024

Residential/Mortgage

Zip Code	Total Sales	Average Price	Sales Loan	Sales Cash	Loan %	Zip Code	Total Sales	Average Price	Sales Loan	Sales Cash	Loan %
89002	26	\$465,178	18	8	69%	89110	29	\$388,783	23	6	79%
89004						89113	30	\$548,757	21	9	70%
89005	11	\$476,563	8	3	73%	89115	17	\$366,322	9	8	53%
89007	1	\$469,000	1		100%	89117	42	\$759,942	28	14	67%
89011	61	\$517,984	39	22	64%	89118	13	\$982,250	8	5	62%
89012	24	\$685,372	16	8	67%	89119	7	\$428,000	4	3	57%
89014	21	\$525,925	14	7	67%	89120	18	\$491,636	11	7	61%
89015	44	\$489,874	31	13	70%	89121	34	\$399,650	20	13	59%
89018	1			1		89122	26	\$343,174	23	3	88%
89019						89123	33	\$452,568	22	11	67%
89021	2			2		89124	1			1	
89025						89128	33	\$572,020	25	8	76%
89027	8	\$540,000	3	5	38%	89129	38	\$552,522	26	12	68%
89029	3	\$300,000	1	2	33%	89130	32	\$479,414	24	8	75%
89030	28	\$307,100	18	10	64%	89131	45	\$532,528	32	13	71%
89031	67	\$422,909	57	9	85%	89134	32	\$659,497	17	15	53%
89032	23	\$388,163	19	4	83%	89135	44	\$1,051,027	18	26	41%
89034	12	\$417,936	6	6	50%	89138	39	\$984,230	21	18	54%
89039						89139	40	\$479,467	29	11	73%
89040	2			2		89141	51	\$574,490	41	10	80%
89044	23	\$647,130	15	7	65%	89142	17	\$395,136	11	6	65%
89046						89143	13	\$474,574	13		100%
89052	63	\$829,865	34	29	54%	89144	14	\$940,100	5	9	36%
89054						89145	23	\$517,833	15	7	65%
89074	24	\$506,143	14	10	58%	89146	11	\$574,444	9	2	82%
89081	34	\$416,108	24	10	71%	89147	30	\$462,256	25	5	83%
89084	33	\$457,189	26	7	79%	89148	41	\$512,459	22	19	54%
89085	3	\$477,500	2	1	67%	89149	41	\$531,806	31	10	76%
89086	11	\$399,187	10	1	91%	89155					
89101	15	\$401,100	10	5	67%	89156	22	\$341,421	19	3	86%
89102	13	\$440,250	6	7	46%	89158					
89103	8	\$438,875	8		100%	89161	1	\$1,478,000	1		100%
89104	18	\$354,167	12	6	67%	89166	55	\$494,919	38	17	69%
89106	7	\$333,261	4	3	57%	89169	5	\$357,500	2	3	40%
89107	32	\$388,762	21	10	66%	89178	32	\$475,893	25	7	78%
89108	41	\$388,403	32	9	78%	89179	8	\$478,786	7	1	88%
89109	3	\$641,667	3		100%	89183	22	\$456,357	18	4	82%



SFR Market Condition Report January 2024

January 2024												
MONTH	PRI	CE	SQFT	DEM	AND		12 Month Graphical History					
Month Year	Price Median	Price Change	Sqft e Average	Closing Total	Closing Change	2	90 400 410				450	460
23-Jan \$	5415,000	(\$11,500) \$240	1,492	-358	3	70 400 411	J 420	450	440	430	400
23-Feb \$	5417,000	\$2,000	\$235	1,882	390	Jan					\vdash	
23-Mar \$	425,000	\$8,000	\$237	2,361	479	Feb						
·	5430,000	\$5,000		2,454	93	Mar			.			
	5448,990	\$18,990		2,865	411	Apr						
	5448,990	\$0	\$246	2,822	43	May					- l	
	3450,000	\$1,010		2,521	-301	Jun					_	
-	5448,000	(\$2,000		2,425	-96	Jul						
	5449,000	\$1,000		2,206	-219	Aug					7	
	5444,990	(\$4,010		2,082	-124	Sep	-				_	
	3450,000	\$5,010		1,785 1,717	-297 -68	Oct				\Box	_	
	5449,000 5435,000	(\$1,000 (\$14,000		1,601	-00 -116	Nov						
Inventory		ventory	·		ventory	Dec	- 1				7	
End of Month		o Offers	Inventor Added	*	Sold	Jan			\Box		-	
6,016		3,551	2,432		1,479	Juli .		Т		ı	ı	ı
0,010					1,777		Type of Sc	ıle		Tot	al Sal	es
	I	ransac	tions by Type	•			New Build	<u> </u>			128	
							Resale				1,471	
							Short Sale					
				■New	Build		Trustee's Deed					
				■ REO S	ale			29 31				
				☐ Resal	e	REO Sale						
				Short			Total (County Re	ecords)			1,661	
				1	e's Deed		Type of Dist	ress		Tot	al File	∌d
				= 11 031C	e 3 Deca		Bank NOI				163	
							Bank NO	S			96	
Sales Medi	ian Av	erage	% Compared	% Compar	ed % Con	npared	% Compare	d % Co	ompare	d % (Comp	oared
(MLS) Pric	e F	rice	to Last Month	to Last Mor	nth to Last	Month	to Last Yea	r to L	ast Yea	to	Last	Year
			Sales	Median	Ave	rage	Sales	M	edian	,	Averd	age
1,479 \$445,	000 \$5	69,513	-2.6	-1.1	0	.5	11.6		4.7		7.1	
% On Mc	arket	%	On Market	% C	n Market		% On Mark	et	%	On N	1arke	†
0 to 30 D			I to 60 Days		o 90 Days		91 to 120 Do			Days		
52.5			22.7		11.8		6.9	,		6.2		
% Last Mo	onth	07	Last Month	97 1	ast Month		9 1 act 1100	th	07	Last A	Montl	h
0 to 30 E		, -	I to 60 Days	, ,	o 90 Days	% Last Month 91 to 120 Days			% Last Month 121 Days or More			
57.6			20.9		12.3		4.9			4.3	3	
% Last Y	% Last Year %			% L	% Last Year		ar % Last Year		9	% Last Year		
0 to 30 D		% Last Year 31 to 60 Days		61 to 90 Days			91 to 120 Days 1		121	121 Days or More		ore
		1	23.8	1	16.1							



Clark County

Market Report January 2024

<u>Zip</u> Code	Bank NOD	Bank NOS	REO Sales	<u>TD</u> Sales	SFR Full Sales	<u>SFR</u> <u>Avg Price</u> <u>Per Sqft</u>	SFR Short Sales	SFR Short Sale Avg Price Per Saft	SFR REO Sales	SFR REO Avg Price Per Sqft	Condo Full Sales	Condo Avg Price Per Saft	Condo Short Sales	Condo Short Sale Avg Price Per Sqft	Condo REO Sales	Condo REO Avg Price Per Sqft
89002	1	1	1	1	26	\$225.58			1	\$225.25	14	\$232.61				
89004	1															
89005					11	\$296.09					1	\$237.84				
89007					1	\$290.22										
89011	3	1		3	61	\$286.93					27	\$254.17				
89012	2	2	1		24	\$317.58			1	\$222.09	2	\$258.67				
89014	2	2		1	21	\$248.03					11	\$236.47				
89015	8		2	1	44	\$247.78			2	\$269.89	3	\$217.74				
89018					1	\$190.41										
89019																
89021					2	\$67.29										
89025																
89027	1	1			8	\$304.29					20	\$223.11				
89029					3	\$191.81					16	\$185.43				
89030	4	2		2	28	\$223.28					2	\$157.19				
89031	10	2	1	1	67	\$230.87			1	\$205.28	5	\$244.27				
89032	6	4	3	1	23	\$242.50			3	\$215.29	6	\$206.25				
89034					12	\$273.41				•						
89039																
89040					2	\$107.55										
89044	4				23	\$264.41					7	\$285.47				
89046												·				
89052	1	1			63	\$309.13					8	\$280.60				
89054																
89074	5	2	1	1	24	\$251.64			1	\$235.80	10	\$252.93				
89081	3	3	1		34	\$193.09			1	\$168.00	1	\$235.43				
89084	1	1	2		33	\$220.26			2	\$204.72	10	\$227.72				
89085	1				3	\$190.04				·		·				
89086					11	\$224.03					10	\$247.76				
89101	1	1	1		15	\$272.89			1	\$379.67	9	\$284.73				
89102	1	1			13	\$269.16				*	7	\$201.28				
89103	4	1			8	\$273.28					33	\$311.52				
89104	6	1	1	1	18	\$260.97	1	\$309.87	1	\$273.43		1				
89106	3	1		1	7	\$191.35		T		T	1	\$205.36				
89107	3	5	1		32	\$222.93			1	\$283.90	3	\$222.34				
89108	9	6	1		41	\$235.08			1	\$148.63	11	\$227.58				
89109		1	1		3	\$303.73				ψ3.00	36	\$422.39			1	\$344.95
0/10/		'	' '			φοσο./ σ						Ψ¬ΖΖ.Ο/			'	ψυ



Clark County

Market Report January 2024

<u>Zip</u> Code	Bank NOD	Bank NOS	<u>REO</u> <u>Sales</u>	<u>TD</u> Sales	SFR Full Sales	<u>SFR</u> <u>Avg Price</u> <u>Per Sqft</u>	SFR Short Sales	SFR Short Sale Avg Price Per Saft	SFR REO Sales	SFR REO Avg Price Per Sqft	Condo Full Sales	Condo Avg Price Per Saft	Condo Short Sales	Condo Short Sale Avg Price Per Saft	Condo REO Sales	Condo REO Avg Price Per Sqft
89110	5	2	1		29	\$223.46					9	\$180.38			1	\$164.42
89113	1	1			30	\$252.50					8	\$264.61				
89115	1	3	1	1	17	\$198.70					7	\$162.14			1	\$147.78
89117	2	1			42	\$271.01					9	\$226.83				
89118	1				13	\$274.29					20	\$232.45				
89119	2			1	7	\$183.68					17	\$206.07				
89120	1	2	1	2	18	\$206.88					7	\$196.97	1	\$184.87	1	\$204.68
89121	6	7	1	2	34	\$217.25					28	\$177.03			1	\$168.68
89122	5	6	2		26	\$211.32			2	\$219.75	13	\$213.76				
89123	5	3	2	1	33	\$242.97			2	\$291.48	16	\$246.38				
89124		1			1	\$304.51										
89128		4	1		33	\$246.78					22	\$230.51			1	\$249.53
89129	9	1		1	38	\$244.75					13	\$230.94				
89130	1				32	\$236.48					1	\$290.64				
89131	6	2	1	1	45	\$223.08			1	\$250.94	1	\$224.20				
89134	2	2	1		32	\$297.26			1	\$262.70	13	\$273.50				
89135	2	3			44	\$364.96				·	16	\$342.80				
89138	1				39	\$379.54					11	\$329.34				
89139	5		1	1	40	\$240.71			1	\$147.66		·				
89141	2	5	2	2	51	\$253.91			2	\$242.98	5	\$259.41				
89142	5	1	3		17	\$188.13			3	\$200.56	6	\$183.57				
89143	1	1			13	\$231.41				·		·				
89144	3				14	\$340.67					10	\$325.72				
89145	1	3		2	23	\$249.03					26	\$237.73				
89146	1	1			11	\$229.21					3	\$219.19				
89147		3	2	2	30	\$248.21			2	\$264.29	22	\$249.80				
89148	5			1	41	\$257.84				·	6	\$225.14				
89149	1	1			41	\$240.44					5	\$213.49				
89156	1	2	1		22	\$238.97					7	\$173.25			1	\$148.76
89158											11	\$964.90				•
89161					1	\$476.47										
89166					55	\$232.78	1	\$241.29								
89169	2	1			5	\$244.27		,			17	\$218.96				
89178	1	1	2	1	32	\$231.66			1	\$195.90	3	\$254.47			1	\$220.54
89179	1				8	\$213.53				1		T				,,
89183	4		1	1	22	\$251.90			1	\$279.37	7	\$264.97				
Totals	163	96	40	33	1,601	\$252.88	2	\$275.58	32	\$234.76	599	\$268.08	1	\$184.87	8	\$206.17



Mortgage Share

Clark County - January 2024

This report includes the lenders with the most SFR, Condominium and Townhome loans.

·		
Lender	Loans	Percentage
Housing and Urban Development	249	7.94%
Rocket Mortgage	172	5.49%
United Wholesale Mortgage	159	5.07%
America First Federal Credit Union	139	4.43%
Navy Federal Credit Union	106	3.38%
Private Lender	79	2.52%
US Bank	75	2.39%
Nevada Affordable Housing Assistance	74	2.36%
Guild Mortgage	69	2.20%
Nevada Housing Divison	61	1.95%
Kiavi Funding	51	1.63%
Bank of America	47	1.50%
Nevada State Bank	44	1.40%
Discover Bank	41	1.31%
East West Bank	40	1.28%
All Western Mortgage	35	1.12%
Clark County Credit Union	35	1.12%
New American Funding	35	1.12%
CrossCountry Mortgage	33	1.05%
One Nevada Credit Union	33	1.05%
Figure Lending	31	0.99%
CMG Mortgage	31	0.99%
Guaranteed Rate Affinity	30	0.96%
Movement Mortgage	29	0.93%
loanDepot	28	0.89%
Nationstar Mortgage	27	0.86%

Lender	Loans	Percentage
Evergreen Moneysource Mortgage	26	0.83%
PennyMac Loan Services	26	0.83%
Mortgage Research Center	25	0.80%
Spring EQ LLC	25	0.80%
Wells Fargo Bank	25	0.80%
Fairway Independent Mortgage	24	0.77%
Luminate Home Loans	24	0.77%
Shannon Investments	24	0.77%
JPMorgan Chase Bank	23	0.73%
OCMBC	20	0.64%
Freedom Mortgage	19	0.61%
Lone Mortgage	19	0.61%
Axia Financial	18	0.57%
Mountain America Credit Union	16	0.51%
Cardinal Financial	15	0.48%
SecurityNational Mortgage	15	0.48%
Kind Lending	14	0.45%
Mutual of Omaha Mortgage	14	0.45%
Nova Financial and Investment	14	0.45%
Boulder Dam Credit Union	13	0.41%
General Mortgage Capital	13	0.41%
JFK Financial	13	0.41%
Nations Lending	13	0.41%
HomeAmerican Mortgage	12	0.38%
Paramount Residential Mortgage	12	0.38%
Zillow Home Loans	12	0.38%



Notice of Default Activity

Clark County, Nevada

Residential

No Daily NOE				ec D Activity	Jan Daily NOD Activity			
File Date	NOD Count		File Date	NOD Count	File Date	NOD Count		
11/1/2023	16		12/1/2023	7	1/2/2024	10		
11/2/2023	8		12/4/2023	6	1/3/2024	2		
11/3/2023	19		12/5/2023	5	1/4/2024	8		
11/6/2023	9		12/6/2023	8	1/5/2024	3		
11/7/2023	9		12/7/2023	9	1/8/2024	5		
11/8/2023	8		12/8/2023	6	1/9/2024	5		
11/9/2023	12	1	2/11/2023	7	1/10/2024	4		
11/13/2023	14	1	2/12/2023	14	1/11/2024	10		
11/14/2023	8	1	2/13/2023	12	1/12/2024	3		
11/15/2023	11	1	2/14/2023	10	1/16/2024	6		
11/16/2023	6	1	2/15/2023	10	1/17/2024	6		
11/17/2023	5	1	2/18/2023	6	1/18/2024	16		
11/20/2023	5	1	2/19/2023	7	1/19/2024	4		
11/21/2023	6	1	2/20/2023	10	1/22/2024	13		
11/22/2023	8	1	2/21/2023	8	1/24/2024	12		
11/27/2023	4	1	2/22/2023	7	1/25/2024	19		
11/28/2023	7	1	2/26/2023	3	1/26/2024	2		
11/29/2023	15	1	2/27/2023	5	1/29/2024	13		
11/30/2023	17	1	2/28/2023	4	1/30/2024	12		
		1	2/29/2023	5	1/31/2024	10		
Tot	al		То	tal	Total			
18	7		14	19	163			



Notice of Trustee's Sale Activity

Clark County, Nevada

Residential

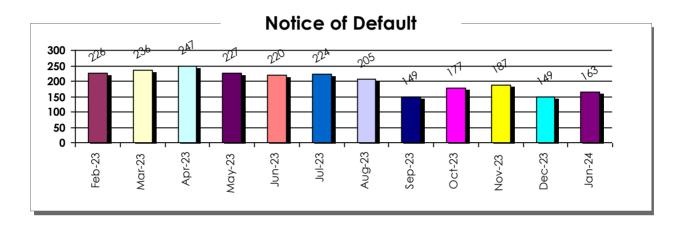
No Daily NOS		De Daily NOS		Jan Daily NOS Activity			
File Date	NOS Count	File Date	NOS Count	File Date	NOS Count		
11/1/2023	6	12/1/2023	3	1/2/2024	2		
11/2/2023	5	12/4/2023	1	1/3/2024	3		
11/3/2023	4	12/5/2023	2	1/4/2024	10		
11/6/2023	5	12/6/2023	8	1/5/2024	6		
11/7/2023	4	12/7/2023	3	1/8/2024	4		
11/8/2023	7	12/8/2023	6	1/9/2024	5		
11/9/2023	5	12/11/2023	6	1/10/2024	3		
11/13/2023	11	12/12/2023	7	1/11/2024	4		
11/14/2023	1	12/13/2023	6	1/12/2024	8		
11/15/2023	4	12/14/2023	6	1/16/2024	3		
11/16/2023	8	12/15/2023	4	1/17/2024	1		
11/17/2023	7	12/18/2023	4	1/18/2024	9		
11/20/2023	8	12/19/2023	3	1/19/2024	1		
11/21/2023	6	12/20/2023	4	1/22/2024	5		
11/22/2023	5	12/21/2023	7	1/23/2024	2		
11/27/2023	1	12/22/2023	8	1/24/2024	5		
11/28/2023	8	12/26/2023	1	1/25/2024	5		
11/29/2023	1	12/27/2023	3	1/26/2024	4		
11/30/2023	3	12/28/2023	5	1/29/2024	3		
		12/29/2023	7	1/30/2024	6		
				1/31/2024	7		
Total	al	Toto	al	Total			
99	1	94	-	96			

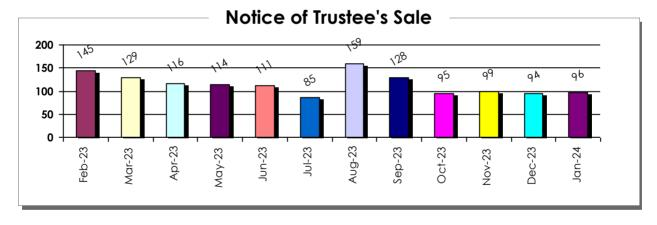


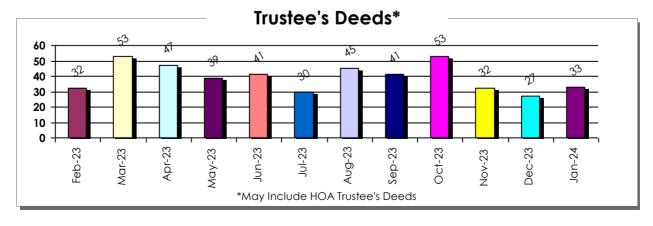
Distressed Property Transactions

Clark County, Nevada - February 2023 to January 2024

Residential/Mortgage









Single Family Average Price by Year and Month

	Jan	Feb	Mar	Apr	May	Jun	Jul	Aug	Sep	Oct	Nov	Dec
2013	\$198,497	\$197,736	\$204,290	\$214,771	\$214,465	\$225,649	\$226,764	\$230,253	\$227,229	\$235,231	\$239,502	\$239,460
2014	\$233,415	\$230,152	\$238,571	\$236,043	\$243,686	\$245,277	\$247,454	\$249,486	\$244,240	\$239,414	\$246,968	\$243,703
2015	\$234,913	\$238,780	\$241,174	\$248,798	\$239,249	\$246,839	\$267,645	\$256,900	\$257,035	\$258,017	\$267,168	\$251,085
2016	\$244,374	\$254,185	\$255,316	\$233,137	\$288,528	\$266,680	\$268,961	\$267,768	\$270,347	\$271,514	\$278,809	\$271,956
2017	\$269,517	\$271,769	\$287,472	\$294,186	\$298,760	\$289,105	\$294,442	\$290,622	\$306,463	\$313,573	\$312,050	\$317,301
2018	\$302,008	\$328,683	\$326,659	\$335,699	\$343,145	\$342,567	\$335,213	\$345,353	\$344,608	\$355,472	\$340,359	\$346,536
2019	\$342,640	\$348,769	\$350,378	\$350,830	\$361,581	\$357,574	\$358,217	\$359,794	\$362,855	\$362,307	\$369,715	\$366,336
2020	\$350,077	\$361,549	\$361,874	\$355,682	\$367,968	\$376,805	\$384,760	\$402,738	\$399,928	\$403,126	\$412,884	\$422,332
2021	\$412,302	\$422,412	\$435,104	\$454,986	\$463,345	\$466,251	\$471,665	\$465,446	\$465,503	\$471,625	\$477,039	\$486,443
2022	\$503,095	\$501,710	\$538,966	\$551,446	\$532,495	\$547,652	\$527,995	\$521,229	\$524,799	\$541,652	\$519,204	\$498,212
2023	\$512,814	\$480,867	\$505,499	\$514,837	\$538,452	\$529,847	\$545,460	\$565,450	\$537,369	\$533,658	\$555,888	\$529,230
2024	\$550,077											

